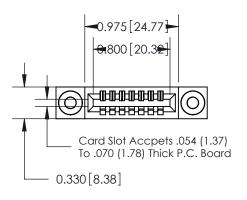
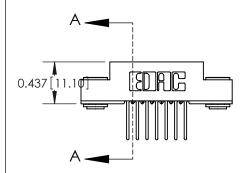
#### **Mounting Option**

03-.116 (2.95) I.D. Floating Eyelets

#### **Contact Detail**

522-P.C. Tail .025x.013(0.64x0.33) - Tail LG.=.375(9.53) .100 [2.54] Contact Spacing x .140 [3.56] Row Spacing

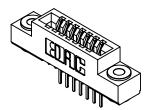


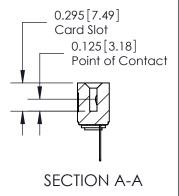


# **See Accompanying Pages for:**

- **Contact Bend Details**
- **Mounting Options**
- **Features and Specifications**







341/391 Series Card Edge Connector
Part Number: 341-007-522-103



	DRAWN: J.LEE	DATE: SEPT. 03/09			
	CHECKED:	DATE:			
	SCALE: NTS	SHEET 1 OF 3			
D	DRAWING NUMBER	ISSUE			

ACAD REFERENCE NO. 341 ENG MASTER

341 Assembly

DRIGINAL

1

#### **Bend Detail**







## **Mounting Options**



341/391 Series Card Edge C	ACAD REFERENCE NO. 341 ENG MASTER			
Bend Detail and Mounting (	DRAWN: J.LEE	DATE: SEPT. 03/09		
bend berdii dha Moorning Ophons	201013	CHECKED:	DATE:	
EDAC INC	TORONTO, ONTARIO ARE THE PROPERTY OF EDAC INCAND SHALL NOT BE REPRODUCED,OR COPIED	SCALE: NTS	SHEET 2	2 OF 3
		DRAWING NUMBER	•	ISSUE
YOUR CONNECTION TO QUALITY & SERVICE	MANUFACTURE OR SALE OF APPARATUS	341 Assembly		1

ISSUE NUM

ORIGINAL

## **Features**

- UL Recognized
- .100 (2.54) Contact Spacing x .140 (3.56) Row Spacing
- Accepts .062 (1.57) Nominal Thickness P.C. Board
- Low Profile Insulator Body .437 (12.01)
- Contact Termination Options include P.C. Tail, Wire Hole, and Extender Board Bends
- Single or Dual Row Configurations
- Variety of Mounting Options
- Accepts Between Contact and In-Contact Polarizing Keys

## **Specifications**

- Insulator Material: Thermoplastic Polyester, UL 94V-0
- Contact Material: Copper, Nickel, Tin Alloy CA-725
- Contact Plating: Gold on the Mating Area, Tin on the Contact Tails, Nickel Underplate
- Current Rating: 3 Amperes Continuous
- Contact Resistance: 10 Milliohms Maximum
- Dielectric Withstanding Voltage: 1200 V AC rms at Sea Level Between Adjacent Contacts
- Insulation Resistance: 5000 Megohms Minimum
- Operating Temperature: -65 to +105 Degrees C
- Insertion Force: 16 oz (4.45 N) Maximum per Contact Pair when Tested with a .070 (1.78) Thick Gauge
- Withdrawal Force: 1 oz (0.28 N) Minimum per Contact Pair when Tested with a .054 (1.37) Thick Gauge

	341/391 Series Card Edge Connector Features and Specifications			ACAD REFERENCE NO. 341 ENG MASTER			
				DRAWN:	J.LEE	DATE: SEF	T. 03/09
	reatures and specifications		CHECKED:		DATE:		
			THESE DRAWINGS AND SPECIFICATIONS	SCALE:	NTS	SHEET :	3 OF 3
		DRONTO, ONTARIO	, or the troit be the trobbooks, or the best test	DRAWING	NUMBER		ISSUE
	CANADA L	MANUFACTURE OR SALE OF APPARATUS	3	41 Assembly		1	