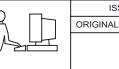
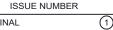
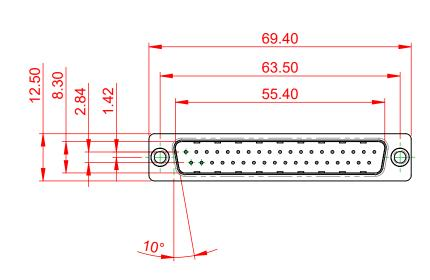


.XXX ±0.10

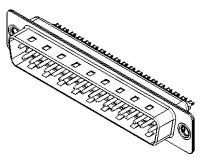
THIS IS A C.A.D. GENERATED DRAWING DO NOT MAKE MANUAL REVISIONS TO MASTER.

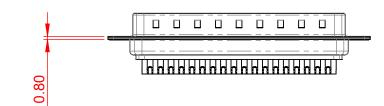






11.0 6.1 5.30 ±0.30





NOTES:

MATERIAL: HOUSING:

SHELL: CONTACT:

PA6T THERMOPLASTIC, BLACK, UL94V-0 STEEL, NICKEL PLATED COPPER ALLOY, 30µ" GOLD PLATED

OPERATING TEMPERATURE: -55°C ~ 125°C

**CURRENT RATING: 5A PER CONTACT** CONTACT RESISTANCE: 10mΩ MAX. **INSULATOR RESISTANCE:** 5000MΩ min. DIELECTRIC WITHSTANDING VOLTAGE: 1000V AC min.

ł	SW REFERENCE NO.: 627 ASSEMBLY	
	DRAWN: C.B	DATE: AUG. 01/2018
	CHECKED:	DATE:
D SPECIFICATIONS DF EDAC INC.,AND DUCED,OR COPIED IS FOR THE ILE OF APPARATUS ERMISSION.	SCALE: 1:1	SHEET 1 OF 1
	DRAWING NUMBER: 627-M37-	622-BN1 ISSUE
	PART NUMBER: 627-M37-	622-BN1 1

## 627 SERIES D-SUB CONNECTOR

YOUR CONNECTION TO QUALITY & SERVICE

EDAC INC TORONTO, ONTARIO CANADA

THESE DRAWINGS AND ARE THE PROPERTY OF SHALL NOT BE REPROD OR USED AS THE BASIS MANUFACTURE OR SAL WITHOUT WRITTEN PER

THIS SERIES FULLY CONFORMS TO THE EUROPEAN UNION DIRECTIVES 2011/65/EU FOR RoHS COMPLIANCY. COMPLIANT