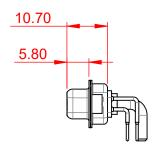


| TOLERANCE<br>UNLESS OTHERWISE<br>SPECIFIED |       |  |  |  |  |
|--|-------|--|--|--|--|
| X.   | ±0.25 |  |  |  |  |
| .XX  | ±0.13 |  |  |  |  |
| .XXX                                       | ±0.05 |  |  |  |  |

THIS IS A C.A.D. GENERATED DRAWING DO NOT MAKE MANUAL REVISIONS TO MASTER.



ISSUE NUMBER ORIGINAL



NOTES:

MATERIAL:

**HOUSING:** THERMOPLASTIC POLYESTER, UL94V-0

SHELL: STEEL, NICKEL PLATED

CONTACT: COPPER ALLOY, GOLD FLASH PLATED

**OPERATING TEMPERATURE:** -55°C ~ 125°C

POWER/CO-AX CONTACT RATING: 20A (CURRENT)

(IF PRESENT)

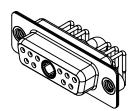
SIGNAL CONTACT CURRENT RATING: 5A PER CONTACT

SIGNAL CONTACT RESISTANCE:  $10m\Omega$  MAX.

**INSULATOR RESISTANCE:** 5000MΩ min.

**DIELECTRIC** 

WITHSTANDING VOLTAGE: 1000V AC rms



| <b>A</b> |          |
|----------|----------|
|          |          |
|          | <u> </u> |
|          | *        |

13.20

## **COMBINATION D-SUB**



EDAC INC TORONTO, ONTARIO CANADA

THESE DRAWINGS AND SPECIFICATIONS ARE THE PROPERTY OF EDAC INC..AND SHALL NOT BE REPRODUCED, OR COPIED OR USED AS THE BASIS FOR THE MANUFACTURE OR SALE OF APPARATUS WITHOUT WRITTEN PERMISSION.

|   | SW REFERENCE NO.: 630 COMBO ASSEMBLY |                    |  |  |
|---|--------------------------------------|--------------------|--|--|
|   | DRAWN: C.B                           | DATE: JAN. 01/2019 |  |  |
|   | CHECKED:                             | DATE:              |  |  |
|   | SCALE: (IN C.A.D. 1:1)               | SHEET 1 OF 2       |  |  |
| ĺ | DDAM/NO NUMBER                       |                    |  |  |

DRAWING NUMBER: 630-11W1240-2NA ISSUE PART NUMBER: 630-11W1240-2NA



TOLERANCE UNLESS OTHERWISE SPECIFIED

.X ±0.25 .XX ±0.13 .XXX ±0.05

THIS IS A C.A.D. GENERATED DRAWING DO NOT MAKE MANUAL REVISIONS TO MASTER.



ISSUE NUMBER (1) **ORIGINAL** 

00 2W2

2WK2

o€: 5W1

00000 3W3







11W1

00000 5W5





13W3





000000:::



17W5

00000000 8W8



13W6




0000000

21W4









43W2

47W1

**COMBINATION D-SUB** 



EDAC INC TORONTO, ONTARIO CANADA

THESE DRAWINGS AND SPECIFICATIONS ARE THE PROPERTY OF EDAC INC..AND SHALL NOT BE REPRODUCED,OR COPIED OR USED AS THE BASIS FOR THE MANUFACTURE OR SALE OF APPARATUS WITHOUT WRITTEN PERMISSION.

|   | SW REFERENCE NO.: 630 COMBO ASSEMBLY |  |         |      |       |       |
|---|--------------------------------------|--|---------|------|-------|-------|
|   | DRAWN: C.B                           |  | DATE:   | JAN. | 01/20 | 19    |
|   | CHECKED:                             |  | DATE:   |      |       |       |
|   | SCALE: N.T.S                         |  | SHEET   | 2    | OF    | 2     |
| ) | DRAWING NUMBER: 630-11W              |  | 1240-2N | A    |       | ISSUE |

630-11W1240-2NA

COO COMPO ACCEMBLY

OW BEFEBENOE NO

PART NUMBER:

COMPLIANT