

Card Edge Connectors












Card Edge Connectors

One of EDAC's original product families, the Cardedge+ family of card edge connectors has grown to become one the largest offerings available in the market. Available in a number of contact spacings, with multiple options for contact terminations, plating thicknesses, and mounting styles, providing our customers more flexibility with their designs.

- Card edge connectors are available in excess of 460,000 standard parts, with the capability to produce custom variations
- Contact spacings of 0.050", 0.100", 0.125", 0.150", 0.156" and 0.200"
- Selective gold plating on the contact mating area or gold all over with nickel underplating
- PC tail, wire wrap, solder eyelet, extender board tail, and other specialized contact options are available
- From 2 to 144 contacts in single, bridged, and dual rows with or without card supports

















Card Edge Connectors

| Series | Contact Pitch | Row Spacing | No. of Rows | Contacts per Row | Contact Options | Mounting Options | Polarization |
|-------------|--------------------|---------------------|----------------|-----------------------|--------------------|---------------------|--------------|
| 243 | 0.200" (5.08mm) | 0.200" (5.08mm) | 1 or 2 | 2 or 3 | 1 | 1 | Available |
| 302 | 0.050" (1.27mm) | 0.100" (2.54mm) | 2 | 2 - 62 | 3 | 1 | N/A |
| 305/315/355 | 0.156" (3.96mm) | 0.140" (3.56mm) | 2 | 6 - 43 | 5 | 10 | Available |
| 306/316/356 | 0.156" (3.96mm) | N/A (Centerline) | 1 | 6 - 43 | 3 | 10 | Available |
| 307/357 | 0.156" (3.96mm) | 0.200" (5.08mm) | 1 or 2 | 6 - 44 | 25 | 10 | Available |
| 310 | 0.156" (3.96mm) | 0.200" (5.08mm) | 1 or 2 | 30 | 18 | 6 | Available |
| 317 | 0.156" (3.96mm) | 0.200" (5.08mm) | 1 or 2 | 6 - 43 | 5 | 7 | Available |
| 322 | 0.156" (3.96mm) | 0.200" (5.08mm) | 1 or 2 | 22 | 25 | 3 | Available |
| 325 | 0.100" (2.54mm) | 0.300" (7.62mm) | 1 or 2 | 5 - 61 | 3 | 4 | Available |
| 333 | 0.156" (3.96mm) | 0.200" (5.08mm) | 1 or 2 | 6 - 43 | 14 | 7 | Available |
| 336 | 0.156" (3.96mm) | 0.188" (4.87mm) | 1 or 2 | 6 - 43 | 1 | 7 | Available |
| 337/387 | 0.156" (3.96mm) | 0.200" (5.08mm) | 1 or 2 | 6 - 43 | 14 | 10 | Available |
| 338 | 0.156" (3.96mm) | 0.200" (5.08mm) | 1 or 2 | 10, 15, 18, 22, 28 | 1 | 9 | Available |
| 341/391 | 0.100" (2.54mm) | 0.140" (3.56mm) | 1 or 2 | 5 - 60 | 8 | 6 | Available |
| 342/392 | 0.100" (2.54mm) | 0.200" (5.08mm) | 1 or 2 | 5 - 58 | 14 | 7 | Available |
| 345/395 | 0.100" (2.54mm) | 0.200" (5.08mm) | 1 or 2 | 5 - 72 | 15 | 10 | Available |
| 346/396 | 0.125" (3.18mm) | 0.250" (6.35mm) | 1 or 2 | 5 - 50 | 12 | 9 | Available |
| 379 | 0.150" (3.81mm) | 0.200" (5.08mm) | 1 or 2 | 6, 20, 26, 32 | 11 | 6 | Available |
| 395AT | 0.100" (2.54mm) | 0.200" (5.08mm) | 2 | 49 | 13 | 1 | Available |



Rugged board to board connections

High reliability backplane interconnect solutions

























Press Fit Card Edge Connectors

EDAC offers a broad range of press-fit card edge connectors. Our product utilizes a contact design that allows for ease of assembly into the PCB with the use of simple flat rock tooling. Once installed, this solderless connection provides superior shock and vibration resistance while providing significant labor savings.

- 0.100", 0.125", and 0.156" contact spacings, in single or dual row with up to 150 contacts
- Press-fit compliant section for gas tight connection and solderless operations
- Accepts between and in contact polarizing keys
- Low profile or high profile body available
- Contact termination options include PC tail or wire wrap.


















Press Fit Card Edge Connectors

| Series | Contact Pitch | Row Spacing | No. of Rows | Contacts per Row | Contact Options | Insulator Options | Polarization |
|---------------------|--------------------|--------------------|----------------|---------------------|--------------------|----------------------|--------------|
| 717 Low Profile | 0.156" (3.96mm) | 0.200" (5.08mm) | 1 or 2 | 5 - 43 | 7 | 1 | Available |
| 725 Low Profile | 0.100" (2.54mm) | 0.200" (5.08mm) | 1 or 2 | 5 - 75 | 7 | 1 | Available |
| 737 High Profile | 0.156" (3.96mm) | 0.200" (5.08mm) | 1 or 2 | 5 - 43 | 7 | 2 | Available |
| 745 High Profile | 0.100" (2.54mm) | 0.200" (5.08mm) | 1 or 2 | 5 - 75 | 7 | 2 | Available |
| 746 High Profile | 0.125" (3.18mm) | 0.250" (6.35mm) | 1 or 2 | 5 - 60 | 8 | 2 | Available |




Rugged board to board connections

High reliability backplane interconnect solution





















Metal to Metal Card Edge Connectors

The EDAC metal-to-metal card edge connectors are a two piece, high reliability connector solution. Utilizing our EDAC hermaphroditic contacts, the fork-like design incorporates four mating surfaces providing a gas tight connection with high shock and vibration resistance. For board-to-board, or wire-to-board applications, they can be used with 0.062" or 0.093" thick printed circuit boards.

- EDAC hermaphroditic contact mating design
- High shock and vibration resistance with 10 amp current rating
- 0.200" (5.08mm) contact spacing X 0.125" (3.18mm) row spacing with staggered grid
- Plug termination is a PC tail
- Receptacle terminations include PC tail, wire hole, and wire wrap




















Metal to Metal Card Edge Connectors


| Series | Contact Pitch | Row Spacing | No. of Rows | Contacts per Row | Contact Options | Mounting Options | Polarization |
|-----------------------|--------------------|--|----------------|---------------------------|--------------------|---------------------|--------------|
| 408/424 Receptacle | 0.200" (5.08mm) | 0.125" (3.18mm) or 0.150" (3.81mm) | 2 | 17, 23, 29, 35, 41, 47 | 11 | 2 | Available |
| 415/438 Receptacle | 0.200" (5.08mm) | 0.125" (3.18mm) | 2 | 17, 23, 29, 35, 41, 47 | 6 | 2 | Available |
| 421/422/423 Plug | 0.200" (5.08mm) | 0.300" (7.62mm) | 2 | 17, 23, 29, 35, 41, 47 | 2 | 3 | Available |



Rugged board to board connections

Ultra high continuity & shock and vibration resistant






















High Temp Card Edge Connectors

EDAC high temp card edge connectors utilize high temp insulators ideal for various soldering processes. All of the features of our standard card edge are available in these ruggedized versions. A solid performer over a wide temperature range from -40°C to +125°C.

- 5 144 contacts in single or dual row
- Up to 5 amps contact rating
- Wide variety of mounting options
- Standard PC tail, 90 degree bend, extender board bend, wire hole, wire wrap, or surface-mount (SMT) contacts
- Diallyl phthalate or polyphenylene sulfide high temp material



















High Temp Card Edge Connectors

| Series | Contact Pitch | Row Spacing | No. of Rows | Contacts per Row | Contact Options | Mounting Options | Polarization |
|-----------------------|--------------------|--------------------|----------------|---------------------|--------------------|---------------------|--------------|
| Diallyl phthalate |) | | | | | | |
| 807 | 0.156" (3.96mm) | 0.200" (5.08mm) | 1 or 2 | 6 - 44 | 25 | 7 | Available |
| 833 | 0.156" (3.96mm) | 0.200" (5.08mm) | 1 or 2 | 6 - 43 | 14 | 7 | Available |
| 837 | 0.156" (3.96mm) | 0.200" (5.08mm) | 1 or 2 | 6 - 43 | 14 | 7 | Available |
| 842 | 0.100" (2.54mm) | 0.200" (5.08mm) | 1 or 2 | 5 - 58 | 14 | 7 | Available |
| 845 | 0.100" (2.54mm) | 0.200" (5.08mm) | 1 or 2 | 5 - 72 | 15 | 7 | Available |
| 846 | 0.125" (3.18mm) | 0.250" (6.35mm) | 1 or 2 | 5 - 50 | 12 | 7 | Available |
| Polyphenylene sulfide | | | | | | | |
| 802 | 0.050" (1.27mm) | 0.100" (2.54mm) | 2 | 2 - 62 | 4 | 3 | N/A |
| 857 | 0.156" (3.96mm) | 0.200" (5.08mm) | 1 or 2 | 6 - 44 | 25 | 7 | Available |
| 887 | 0.156" (3.96mm) | 0.200" (5.08mm) | 1 or 2 | 6 - 43 | 14 | 7 | Available |
| 892 | 0.100" (2.54mm) | 0.200" (5.08mm) | 1 or 2 | 5 - 58 | 14 | 7 | Available |
| 895 | 0.100" (2.54mm) | 0.200" (5.08mm) | 1 or 2 | 5 - 72 | 15 | 7 | Available |
| 896 | 0.125" (3.18mm) | 0.250" (6.35mm) | 1 or 2 | 5 - 50 | 12 | 7 | Available |




High insulation temperature for IR reflow process

Solution for board-to-board connection






















High Speed Card Edge Connectors

EDAC PCIE 3.0 and SAS card edge connectors are a high speed board-to-board interconnect solution. Differential pair signaling provides for low insertion loss in a dense package that conserves valuable board space. Widely used in server backplanes, these fine pitch connectors come in a variety of orientations and terminations to meet all design parameters.

- PCIE 3.0 available in 20 200 contacts
- SAS available in 29 or 68 contacts
- Data transmissions up to 21 Gbps
- Vertical or right angle orientations
- SMT or press-fit terminations
- SAS 3.0 and PCIE 3.0 compliant















High Speed Card Edge Connectors

| Series | Contact Pitch | No. of Contacts | Contact Termination | Data Speed | Orientation |
|----------|--|--------------------|------------------------|---------------|-------------|
| PCIE 3.0 | | | | | |
| 370 | 0.03" (0.8mm) | 20, 100, 200 | SMT | 21 Gbps | Vertical |
| 470 | 0.05" (1.27mm) | 100 or 160 | SMT | 18 Gbps | Vertical |
| 472 | 0.03" (0.8mm) | 100 or 150 | SMT | 19 Gbps | Vertical |
| 473 | 0.03" (0.8mm) | 100 or 150 | SMT | 19 Gbps | Right Angle |
| SAS | | | | | |
| 271 | 0.05" (1.27mm) Signal and 0.03" (0.8mm) SCSI | 68 | SMT | 16 Gbps | Vertical |
| 272 | 0.05" (1.27mm) Signal and 0.03" (0.8mm) SCSI | 29 | Press-fit | 16 Gbps | Vertical |
| 273 | 0.05" (1.27mm) Signal and 0.03" (0.8mm) SCSI | 29 | SMT | 16 Gbps | Vertical |




High Speed connectors for solid data infrastructure

SAS 3.0 and PCIE 3.0 full compliance























ClipZin SMT Card Edge Connectors

EDAC's ClipZin is a printed circuit board (PCB) mounted card edge connector that allows single castellated board modules to be mounted to the PCB. Featuring a low-profile with surface mount installation, the ClipZin will allow rapid connection and disconnection of the module, while a retention clip ensures that the board will not un-mate during use. This makes it the ideal solution for development, while also providing the security required for production applications.

Features

- Available in 6, 8, 17, and 20-way positions
- Eliminates the need to solder pin headers and mount single board modules to the PCB
- Enables quick mating and un-mating to single castellated module boards allowing for rework on exiting board or to swap out for a new one to expedite product testing and programming
- Retention clips to further secure the boards to the PCB
- Reliable and consistent connection between contacts and edge of boards





edac.net in C f 🚿



















ClipZin SMT Card Edge Connectors

| Series | Contact Pitch | No. of Contacts | Contact Termination | Retention | Current Rating |
|--------|--------------------|--------------------|------------------------|------------------------|-------------------|
| 299 | 0.100" (2.54mm) | 6, 8, 17, 20 | SMT | Yes, Retention Clip | 1A Max / Contact |



Up to 500 mating cycles with quick secure latching

Built to last in any environment with operating temperatures of -40°C to +85°C



















FDAC

161 Alden Road Unit 7 & 8 Markham, Ontario Canada L3R 3W7

Tel: +1 416 754 3322

E-mail: support@edac.net

EDAC Europe

12 Fleming Close, Park Farm North, Wellingborough, **United Kingdom** NN8 6UF

Tel: (44) 1933-427300 Fax: (44) 1933-677611

E-mail: enquiries@edaceurope.net

Established in 1966, EDAC soon became a world leader in providing connectors for card edge and rack and panel applications. Since then, we have expanded our product offering to include one of the widest ranges of interconnect solutions in the world. Products include D-Sub, RJ45, USB, HDMI, inline plug and socket, headers, spring loaded pogo pin, and waterproof connectors. Cable assemblies and custom solutions are also available. Our innovation guides us into new customer opportunities as we challenge the status quo. This belief resonates throughout the organization and results in exceptional quality service globally.







