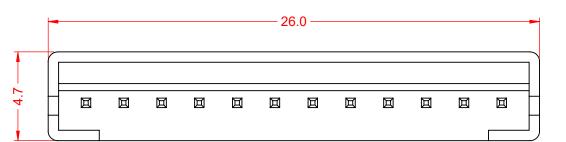
TOLERANCE UNLESS OTHERWISE SPECIFIED

.X ±0.25
.XX ±0.13
.XXX ±0.05

THIS IS A C.A.D. GENERATED DRAWING DO NOT MAKE MANUAL REVISIONS TO MASTER.



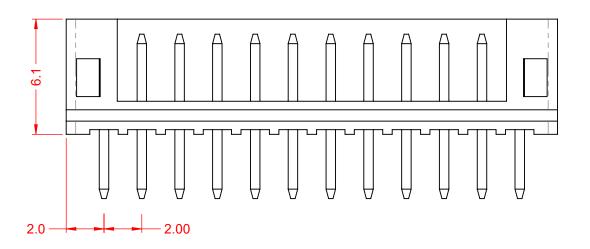
ISSUE NUMBER
ORIGINAL

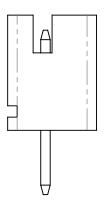


NOTES:

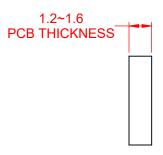
CURRENT RATING: 2A AC/DC VOLTAGE RATING: 100V AC/DC TEMPERATURE RATING:  $-40\,^{\circ}\text{C} \sim 105\,^{\circ}\text{C}$  CONTACT RESISTANCE:  $10m\Omega$  MAX. HOUSING RESISTANCE:  $1000M\Omega$  min. WITHSTANDING VOLTAGE: 800V AC /60s

HOUSING MATERIAL: NYLON PA66, UL94V-0





2.000



## 140 SERIES VERTICAL PCB MOUNT

THIS SERIES FULLY CONFORMS TO
THE EUROPEAN UNION DIRECTIVES
2011/65/EU FOR RoHS COMPLIANCY.

SUGGESTED PCB LAYOUT

			EDAC INC	
		5	TORONTO, ONTARIO CANADA	
YOUR CONNECTION TO OUALITY & SERVICE				

THESE DRAWINGS AND SPECIFICATIONS
ARE THE PROPERTY OF EDAC INC.,AND
SHALL NOT BE REPRODUCED,OR COPIED
OR USED AS THE BASIS FOR THE
MANUFACTURE OR SALE OF APPARATUS
WITHOUT WRITTEN PERMISSION.

ACAD REFERENCE NO.: 140 A	ssembly
DRAWN: C.B	DATE: March 27, 2020
CHECKED:	DATE:
SCALE: 5:1	SHEET 1 OF 1
DD 444110 41114DED 440 A	

 DRAWING NUMBER:
 140 Assembly
 ISSUE

 PART NUMBER:
 140-512-415-101
 1