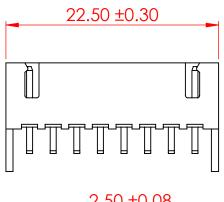
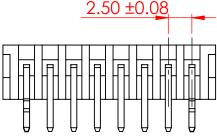
TOLERANCE UNLESS OTHERWISE SPECIFIED			
.X	±0.3		
.XX	±0.2		
.XXX	±0.1		

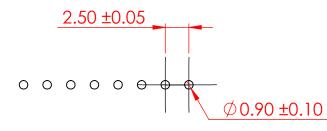
THIS IS A C.A.D. GENERATED DRAWING DO NOT MAKE MANUAL REVISIONS TO MASTER.



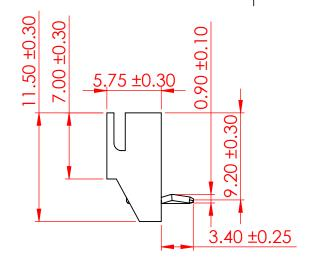
**ISSUE NUMBER** ORIGINAL







RECOMMENDED PCB LAYOUT



**SPECIFICATIONS:** 

**VOLTAGE RATING:** 250V AC/DC **CURRENT RATING:** 3A AC/DC WITHSTANDING VOLTAGE: 800V AC/MIN TEMPERATURE RANGE: -40°C TO 105°C

INSULATION RESISTANCE: ≥ 1000MΩ **CONTACT RESISTANCE:**  $\leq 10 \text{m}\Omega$ 

**INSULATOR MATERIAL:** NYLON 66, UL94V-0 COLOR-NATURAL

CONTACT: BRASS, TIN PLATED

MATES WITH HOUSING: 14K-508-210-AA2

PART NUMBER:

## 14K SERIES PIN HEADER, 2.50 PITCH, SIDE ENTRY WITH STABILIZER THROUGH HOLE KINK



**EDAC INC** TORONTO, ONTARIO CANADA

THESE DRAWINGS AND SPECIFICATIONS ARE THE PROPERTY OF EDAC INC..AND SHALL NOT BE REPRODUCED, OR COPIED OR USED AS THE BASIS FOR THE MANUFACTURE OR SALE OF APPARATUS WITHOUT WRITTEN PERMISSION.

ACAD REFERENCE NO.: 14K A	IO.: 14K Assembly	
DRAWN: V.K.	DATE: 02/14/24	
CHECKED: R.S.M.	DATE: 02/21/24	
SCALE: 2.5:1	SHEET 1 O	F 1
DRAWING NUMBER: 14K-508-421-AD1		ISSUE

14K-508-421-AD1



THIS SERIES FULLY CONFORMS TO THE EUROPEAN UNION DIRECTIVES 2011/65/EU FOR RoHS COMPLIANCY.