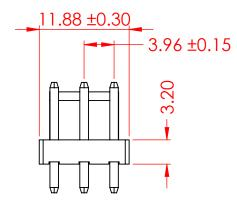
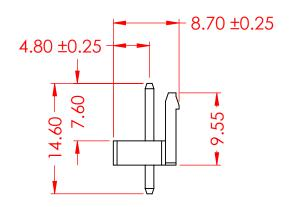
TOLERANCE UNLESS OTHERWISE SPECIFIED		
.X	±0.3	
.XX	±0.2	
.XXX	±0.1	

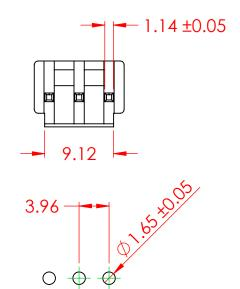
THIS IS A C.A.D. GENERATED DRAWING DO NOT MAKE MANUAL REVISIONS TO MASTER.



ISSUE NUMBER				
ORIGINAL	-	1		
TEMP RANGE UPDATED				
V.K.	APR. 10/2024	2		







RECOMMEND PCB LAYOUT

SPECIFICATIONS VOLTAGE RATING: 250V AC/DC 7A AC/DC **CURRENT RATING:** WITHSTANDING VOLTAGE: 1500VAC/MIN **TEMPERATURE RANGE:** -40°C TO 105°C **INSULATION RESISTANCE:** $1000M\Omega$ MIN **CONTACT RESISTANCE:** 10mΩ MAX

INSULATOR MATERIAL: NYLON 66, UL94V-0 **COLOR - NATURAL**

CONTACT: BRASS, GOLD FLASH

MATES WITH HOUSING: 14L-603-210-AA2

PART NUMBER:

14L SERIES PIN HEADER, 3.96 PITCH, TOP ENTRY

YOUR CONNECTION TO QUALITY & SERVICE

EDAC INC TORONTO, ONTARIO CANADA

THESE DRAWINGS AND SPECIFICATIONS ARE THE PROPERTY OF EDAC INC..AND SHALL NOT BE REPRODUCED, OR COPIED OR USED AS THE BASIS FOR THE MANUFACTURE OR SALE OF APPARATUS WITHOUT WRITTEN PERMISSION.

ACAD REFERENCE NO.: 14L A	ssembly	UNIT: MM
DRAWN: V.K.	DATE: 11/21/23	
CHECKED: R.S.M	DATE: 11/21/23	
SCALE: 2:1	SHEET 1 OF	= 1
DRAWING NUMBER: 141 -603-	215-AA1	ISSUE

14L-603-215-AA1



THIS SERIES FULLY CONFORMS TO THE EUROPEAN UNION DIRECTIVES 2011/65/EU FOR RoHS COMPLIANCY.