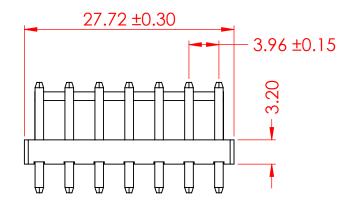
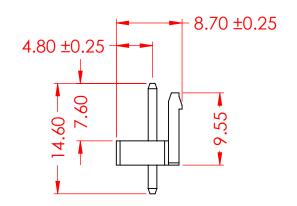
	TOLERANCE UNLESS OTHERWISE SPECIFIED		
	.X	±0.3	
ı	.XX	±0.2	
i	XXX	+0.1	

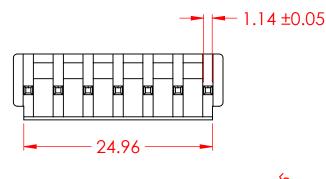
THIS IS A C.A.D. GENERATED DRAWING DO NOT MAKE MANUAL REVISIONS TO MASTER.

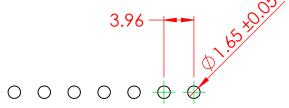


	ISSUE NUMBER			
ORIGI	NAL	1		
TEMP F	TEMP RANGE UPDATED			
V.K.	APR. 10/2024	2		









RECOMMEND PCB LAYOUT

SPECIFICATIONS

VOLTAGE RATING: 250V AC/DC 7A AC/DC **CURRENT RATING:** WITHSTANDING VOLTAGE: 1500VAC/MIN

TEMPERATURE RANGE: -40°C TO 105°C **INSULATION RESISTANCE:** $1000M\Omega$ MIN **CONTACT RESISTANCE:** 10mΩ MAX

INSULATOR MATERIAL: NYLON 66, UL94V-0 **COLOR - NATURAL**

CONTACT: BRASS, TIN PLATED

MATES WITH HOUSING: 14L-607-210-AA2

PART NUMBER:

14L SERIES PIN HEADER, 3.96 PITCH, TOP ENTRY

YOUR CONNECTION TO QUALITY & SERVICE

EDAC INC TORONTO, ONTARIO CANADA

THESE DRAWINGS AND SPECIFICATIONS ARE THE PROPERTY OF EDAC INC..AND SHALL NOT BE REPRODUCED, OR COPIED OR USED AS THE BASIS FOR THE MANUFACTURE OR SALE OF APPARATUS WITHOUT WRITTEN PERMISSION.

ACAD REFERENCE NO.: 14L Assembly		UNIT: MM
DRAWN: V.K.	DATE: 11/21/23	
CHECKED: R.S.M	DATE: 11/21/23	
SCALE: 2:1	SHEET 1 O	F 1
DRAWING NUMBER: 14L-607-4	115-AA1	ISSUE

14L-607-415-AA1



THIS SERIES FULLY CONFORMS TO THE EUROPEAN UNION DIRECTIVES 2011/65/EU FOR RoHS COMPLIANCY.