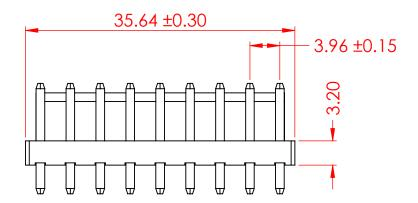
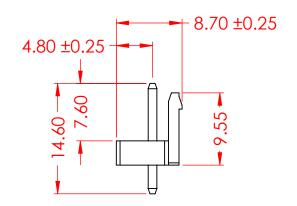
	TOLERANCE UNLESS OTHERWISE SPECIFIED		
	.X	±0.3	
ĺ	.XX	±0.2	
i	XXX	+0.1	

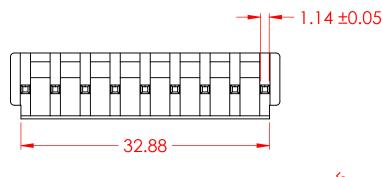
THIS IS A C.A.D. GENERATED DRAWING DO NOT MAKE MANUAL REVISIONS TO MASTER.

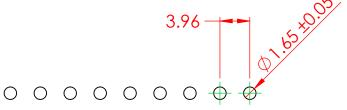


	ISSUE NUMBER		
ORIGIN	AL	1	
TEMP R	TEMP RANGE UPDATED		
V.K.	APR. 10/2024	(2)	









RECOMMEND PCB LAYOUT

SPECIFICATIONS

VOLTAGE RATING: 250V AC/DC 7A AC/DC **CURRENT RATING:** WITHSTANDING VOLTAGE: 1500VAC/MIN **TEMPERATURE RANGE:** -40°C TO 105°C

INSULATION RESISTANCE: $1000M\Omega$ MIN **CONTACT RESISTANCE:** 10mΩ MAX

INSULATOR MATERIAL: NYLON 66, UL94V-0 **COLOR - NATURAL**

CONTACT: BRASS, GOLD FLASH

MATES WITH HOUSING: 14L-609-210-AA2

14L SERIES PIN HEADER, 3.96 PITCH, TOP ENTRY



EDAC INC TORONTO, ONTARIO CANADA

THESE DRAWINGS AND SPECIFICATIONS ARE THE PROPERTY OF EDAC INC..AND SHALL NOT BE REPRODUCED, OR COPIED OR USED AS THE BASIS FOR THE MANUFACTURE OR SALE OF APPARATUS WITHOUT WRITTEN PERMISSION.

ACAD REFERENCE NO.: 14L Assembly		UNIT: MM
DRAWN: V.K.	DATE: 11/21/23	
CHECKED: R.S.M	DATE: 11/21/23	
SCALE: 2:1	SHEET 1 OF	1
DRAWING NUMBER: 141 600	215	ISSUE

DRAWING NUMBER: 14L-609-215-AA1 ISSUE PART NUMBER: 14L-609-215-AA1

