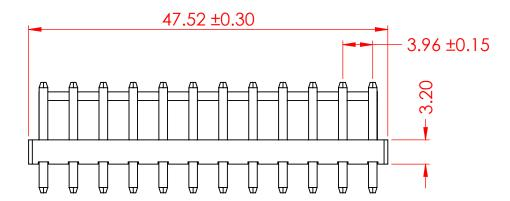
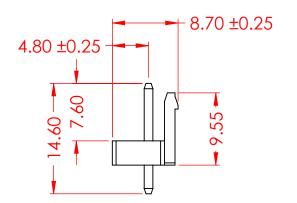
	TOLERANCE UNLESS OTHERWISE SPECIFIED		
ĺ	.X	±0.3	
İ	.XX	±0.2	
i	YYY	+0.1	

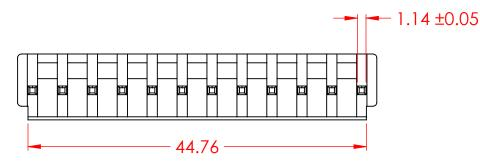
THIS IS A C.A.D. GENERATED DRAWING DO NOT MAKE MANUAL REVISIONS TO MASTER.




ISSUE NUMBER **ORIGINAL** TEMP RANGE UPDATED APR. 10/2024









RECOMMEND PCB LAYOUT

**SPECIFICATIONS** 

**VOLTAGE RATING:** 250V AC/DC 7A AC/DC **CURRENT RATING:** 

WITHSTANDING VOLTAGE: 1500VAC/MIN -40°C TO 105°C **TEMPERATURE RANGE: INSULATION RESISTANCE:**  $1000M\Omega$  MIN **CONTACT RESISTANCE:** 10mΩ MAX

**INSULATOR MATERIAL:** NYLON 66, UL94V-0 **COLOR - NATURAL** 

**CONTACT: BRASS, TIN PLATED** 

MATES WITH HOUSING: 14L-612-210-AA2

14L SERIES PIN HEADER, 3.96 PITCH, TOP ENTRY



EDAC INC TORONTO, ONTARIO CANADA

THESE DRAWINGS AND SPECIFICATIONS ARE THE PROPERTY OF EDAC INC..AND SHALL NOT BE REPRODUCED, OR COPIED OR USED AS THE BASIS FOR THE MANUFACTURE OR SALE OF APPARATUS WITHOUT WRITTEN PERMISSION.

ACAD REFERENCE NO.: 14L Assembly		UNIT: MM
DRAWN: V.K.	DATE: 11/21/23	
CHECKED: R.S.M	DATE: 11/21/23	
SCALE: 2:1	SHEET 1 OF	1
DRAWING NUMBER: 141 -612-415-441		ISSUE

DRAWING NUMBER 14L-612-415-AA1 PART NUMBER: 14L-612-415-AA1

