Mounting Option

107-M3-0.5 Metric Threaded Inserts

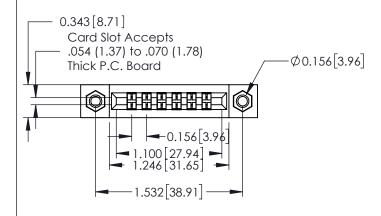
Contact Detail

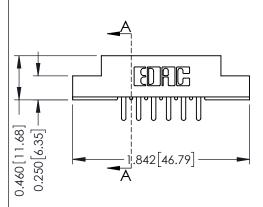
520-P.C. Tail .046x.015(1.17x0.38) - Tail LG.=.213(5.41) .156 [3.96] Contact Spacing with Single Centreline Row

THIS IS A C.A.D. GENERATED DRAWING

1220F MOMBER

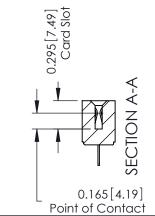
ORIGINAL





See Accompanying Pages for:

- Mounting Options
- Features and Specifications



306 / 316 / 356 Card Edge Connector Part Number: 306-006-520-107		ACAD REFERENCE NO. 306 ENG MASTER			
		DRAWN:	J.LEE	DATE: SE	PT. 14/09
		CHECKED:		DATE:	
TORONTO, ONTARIO CANADA	THESE DRAWINGS AND SPECIFICATIONS ARE THE PROPERTY OF EDAC INC.,AND SHALL NOT BE REPRODUCED,OR COPIED ON USED AS THE BASIS FOR THE MANUFACTURE OR SALE OF APPARATUS WITHOUT WRITTEN PERMISSION.	SCALE:	NTS	SHEET	1 OF 2
		DRAWING	NUMBER		ISSUE
		3	06 Assembly		1

