Mounting Option

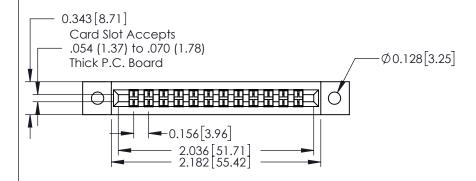
102-.128 (3.25) Dia. Mounting Holes

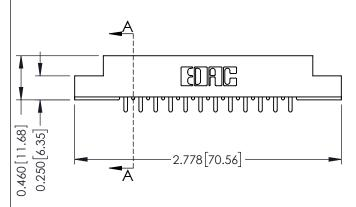
Contact Detail

521-P.C. Tail .037x.015(0.94x0.38) - Tail LG.=.125(3.18) .156 [3.96] Contact Spacing with Single Centreline Row

THIS IS A C.A.D. GENERATED DRAWING

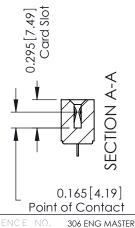
ORIGINAL





See Accompanying Pages for:

- Mounting Options
- Features and Specifications



DATE: SEPT. 14/09

SHEET 1 OF 2

306 / 316 / 356 Card Edge Connector	ACAD REFERENCE NO
Part Number: 306-012-521-102	DRAWN: J.LEE
Full Number, 306-012-321-102	CHECKED:
EDAC INC THESE DRAWINGS AND SPEC	
	DOR COPIED DRAWING NUMBER
YOUR CONNECTION TO QUALITY & SERVICE WITHOUT WRITTEN PERMISSI	APPARATUS 306 Assembly

