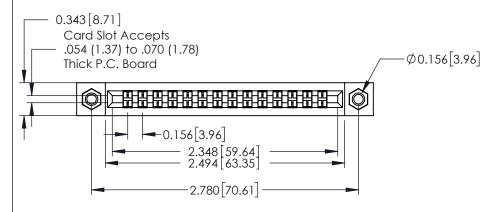
Mounting Option

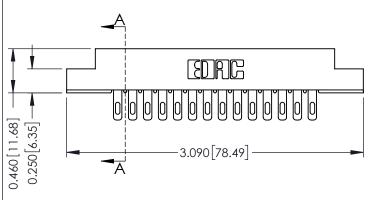
107-M3-0.5 Metric Threaded Inserts

Contact Detail

500-Wire Hole .087x.015(2.21x0.38) - Tail LG.=.282(7.16) .156 [3.96] Contact Spacing with Single Centreline Row

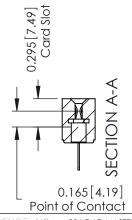






See Accompanying Pages for:

- **Mounting Options**
- **Features and Specifications**



306 / 316 / 356 Card Edge Connector	
Part Number: 306-014-500-107	

YOUR CONNECTION TO QUALITY & SERVICE

ACAD REFERENCE NO	. 306 ENG MASTER
DRAWN: J.LEE	DATE: SEPT. 14/09
CHECKED:	DATE:
SCALE: NTS	SHEET 1 OF 2
DRAWING NUMBER	ISSUE

306 Assembly

