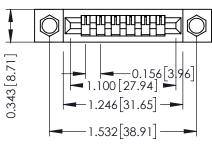
Mounting Option
.156 (3.96) Dia. Mounting Holes

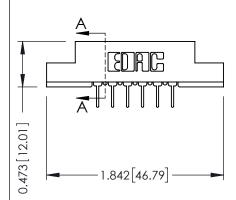
**Contact Detail** 

PC Tail .023x.013(0.58x0.33) - Tail LG=.213(5.41) .156 [3.96] Contact Spacing x .200 [5.08] Row Spacing THIS IS A C.A.D. GENERATED DRAWING DO NOT MAKE MANUAL REVISIONS TO MASTER.



ORIGINAL (1)





## **See Accompanying Pages for:**

- Contact Bend Details
- Mounting Options

## SECTION A-A

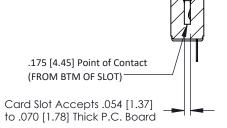
307 ENG MASTER

DATE: AUG. 11/09

SHEET 1 OF 3

**ISSUE** 

DATE:



307 / 357 Card Edge Connector Part Number: 307-006-431-104		ACAD REFERENCE NO.
		DRAWN: J.LEE
		CHECKED:
EDAC INC	THESE DRAWINGS AND SPECIFICATIONS	SCALE: NTS
TORONTO, ONTARIO	ARE THE PROPERTY OF EDAC INC.,AND SHALL NOT BE REPRODUCED,OR COPIED	DRAWING NUMBER
YOUR CONNECTION TO QUALITY & SERVICE	OR USED AS THE BASIS FOR THE MANUFACTURE OR SALE OF APPARATUS WITHOUT WRITTEN PERMISSION.	307 Assembly



