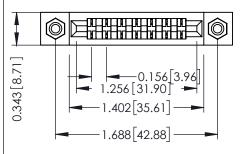
**Mounting Option** #4-40 Unified Threaded Inserts **Contact Detail** 

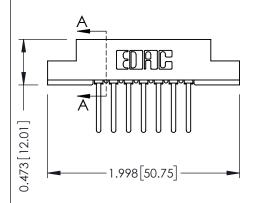
Wire Wrap .046x.014(1.17x0.36) - Tail LG=.495(12.57) .156 [3.96] Contact Spacing x .200 [5.08] Row Spacing

THIS IS A C.A.D. GENERATED DRAWING DO NOT MAKE MANUAL REVISIONS TO MASTER.



ORIGINAL

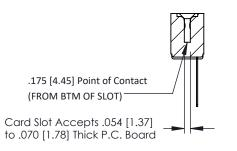




## **See Accompanying Pages for:**

- **Contact Bend Details**
- **Mounting Options**

## SECTION A-A



307 / 357 Card Edge Connector Part Number: 307-007-441-108				
	EDAC INC	THESE DRAWINGS AND SPECIFICATIONS		
	TORONTO, ONTARIO	ARE THE PROPERTY OF EDAC INC.,AND SHALL NOT BE REPRODUCED,OR COPIED		
	CANADA	OR USED AS THE BASIS FOR THE		

	EDAC INC	THESE DRAWINGS AND SPECIFICATION:
	TORONTO, ONTARIO	ARE THE PROPERTY OF EDAC INC.,AND SHALL NOT BE REPRODUCED.OR COPIE
	CANADA	OR USED AS THE BASIS FOR THE
YOUR CONNECTION TO QUALITY & SERVICE		MANUFACTURE OR SALE OF APPARATU WITHOUT WRITTEN PERMISSION.

ACAD REFERENCE NO.	307 ENG MASTER
DRAWN: J.LEE	DATE: AUG. 11/09
CHECKED:	DATE:
SCALE: NTS	SHEET 1 OF 3
DRAWING NUMBER	ISSUE
307 Assembly	1



