ISSUE NUMBER


ORIGINAL

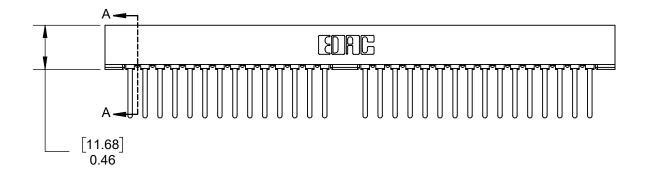
**Mounting Option** 

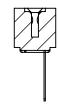
Ø.156" (Ø3.96mm) Mounting Holes

## **Contact Detail**

527 - P.C Tail .046 x .013 (1.17 x 0.33)







SECTION A-A SCALE 1:1

## 310 SERIES CARD EDGE CONNECTOR

YOUR CONNECTION TO QUALITY & SERVICE

**EDAC INC** TORONTO, ONTARIO CANADA

THESE DRAWINGS AND SPECIFICATIONS ARE THE PROPERTY OF EDAC INC., AND SHALL NOT BE REPRODUCED, OR COPIED OR USED AS THE BASIS FOR THE MANUFACTURE OR SALE OF APPARATUS WITHOUT WRITTEN PERMISSION.

| DRAWN: W.TU     | DATE: 2020-03-25 |
|-----------------|------------------|
| CHECKED:        | DATE:            |
| PART NUMBER     |                  |
| 310-030-541-101 | SHEET 1 OF 1     |

DRAWING NUMBER ISSUE 1 310 ASSEMBLY