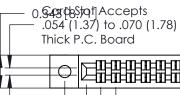
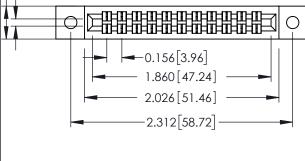
**Mounting Option** 

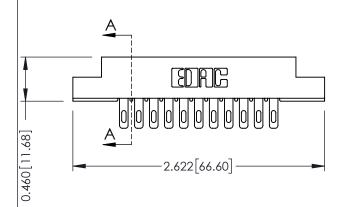
**Contact Detail** 

02-.128 (3.25) Dia. Mounting Holes

500-Wire Hole .087x.013(2.21x0.33) - Tail LG.=.282(7.16) .156 [3.96] Contact Spacing x .140 [3.56] Row Spacing







**See Accompanying Page for: Mounting Options** 

305 / 315 / 355 Card Edge Connector
Part Number: 315-022-500-202

YOUR CONNECTION TO QUALITY & SERVICE

CANADA

ACAD REFERENCE N	0. 305 ENG MASTER
DRAWN: J.LEE	DATE: SEPT. 21/09
CHECKED:	DATE:
SCALE: NTS	SHEET 1 OF 2
DRAWING NUMBER	ISSUE
305 Assembly	1

0.295[7.49] Card Slot SECTION A-A 0.090[2.29] Point of Contact

