08-#4-40 Unified Threaded Inserts

Contact Detail

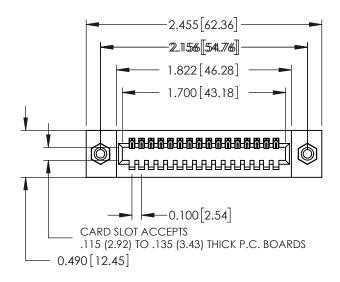
540-Wire Wrap .025 Sq.(0.64 Sq.) - Tail LG=.560(14.22) .100 [2.54] Contact Spacing x .300 [7.62] Row Spacing

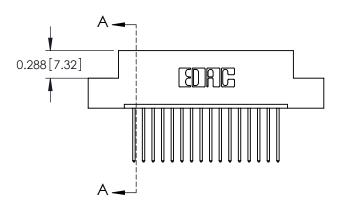
THIS IS A C.A.D. GENERATED DRAWING DO NOT MAKE MANUAL REVISIONS TO MASTER.




ORIGINAL

0.600[15.24]





See Accompanying Page for: **Mounting Options**



0.297 7.54

SLOT DEPTH

0.127[3.23]

POINT OF CONTACT

325 Card Edge Connector Part Number: 325-016-540-108

YOUR CONNECTION TO QUALITY & SERVICE

EDAC INC TORONTO, ONTARIO CANADA

THESE DRAWINGS AND SPECIFICATIONS ARE THE PROPERTY OF EDAC INC., AND SHALL NOT BE REPRODUCED, OR COPIED OR USED AS THE BASIS FOR THE MANUFACTURE OR SALE OF APPARATUS WITHOUT WRITTEN PERMISSION.

	ACAD REFERENCE NO.	325 ENG MASTER			
	DRAWN: J.LEE	DATE: OCT.	DATE: OCT. 06/09		
	CHECKED:	DATE:			
	SCALE: NTS	SHEET 1	OF 2		
	DRAWING NUMBER	I	SSUE		
	325 Assembly		1		

THIS IS A C.A.D. GENERATED DRAWING DO NOT MAKE MANUAL REVISIONS TO MASTER.



ORIGINAL (1)



	325 Card Edge Connector Mounting Options			ACAD REFERENCE NO. DRAWN: J.LEE CHECKED:		325 ENG MASTER DATE: OCT. 06/09 DATE:	
	EDAC INC TORONTO, ONTARIO CANADA YOUR CONNECTION TO QUALITY & SERVICE	THESE DRAWINGS AND SPECIFICATIONS ARE THE PROPERTY OF EDAC INC.,AND SHALL NOT BE REPRODUCED,OR COPIED OR USED AS THE BASIS FOR THE MANUFACTURE OR SALE OF APPARATUS WITHOUT WRITTEN PERMISSION.	SCALE: NTS		SHEET 2 OF 2		
			DRAWING NUMBER			ISSUE	
			325 Assembly			1	