07-M3-0.5 Metric Threaded Inserts

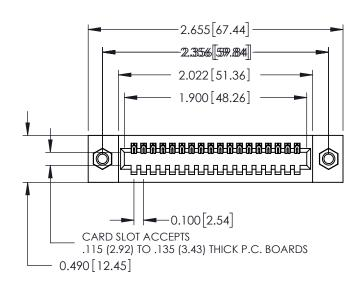
Contact Detail

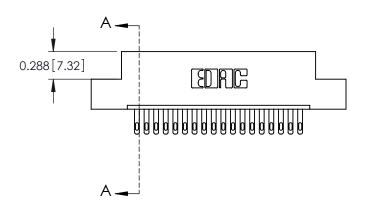
500-Wire Hole .050x.025(1.27x0.64) - Tail LG=.260(6.60) .100 [2.54] Contact Spacing x .300 [7.62] Row Spacing

THIS IS A C.A.D. GENERATED DRAWING DO NOT MAKE MANUAL REVISIONS TO MASTER.



ORIGINAL





0.600[15.24] 0.297 7.54 SLOT DEPTH 0.127[3.23] POINT OF CONTACT **SECTION A-A**

See Accompanying Page for: **Mounting Options**

325 Card Edge Connector Part Number: 325-018-500-107

YOUR CONNECTION TO QUALITY & SERVICE

EDAC INC TORONTO, ONTARIO CANADA

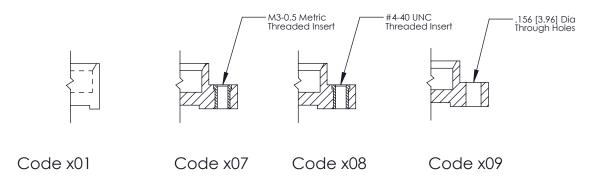
THESE DRAWINGS AND SPECIFICATIONS ARE THE PROPERTY OF EDAC INC.,AND SHALL NOT BE REPRODUCED, OR COPIED OR USED AS THE BASIS FOR THE MANUFACTURE OR SALE OF APPARATUS WITHOUT WRITTEN PERMISSION.

| ACAD REFERENCE NO. | 325 ENG MASTER | | | |
|--------------------|------------------|--|--|--|
| DRAWN: J.LEE | DATE: OCT. 06/09 | | | |
| CHECKED: | DATE: | | | |
| SCALE: NTS | SHEET 1 OF 2 | | | |
| DRAWING NUMBER | ISSUE | | | |
| 325 Assembly | 1 | | | |
| | | | | |

THIS IS A C.A.D. GENERATED DRAWING DO NOT MAKE MANUAL REVISIONS TO MASTER.



ORIGINAL (1)



| | 325 Card Edge Connector Mounting Options | | | ACAD REFERENCE NO. DRAWN: J.LEE CHECKED: | | 325 ENG MASTER DATE: OCT. 06/09 DATE: | |
|--|---|--|-----------------------------------|--|-----|---|---------------|
| | | EDAC INC | THESE DRAWINGS AND SPECIFICATIONS | SCALE: | NTS | SHEET | 2 OF 2 |
| | TORONTO, ONTARIO CANADA YOUR CONNECTION TO QUALITY & SERVICE | ARE THE PROPERTY OF EDAC INC.,AND SHALL NOT BE REPRODUCED, OR COPIED OR USED AS THE BASIS FOR THE MANUFACTURE OR SALE OF APPARATUS WITHOUT WRITTEN PERMISSION. | DRAWING NUMBER | | | ISSUE | |
| | | | 325 Assembly | | 1 | | |