## **Mounting Option**

07-M3-0.5 Metric Threaded Inserts

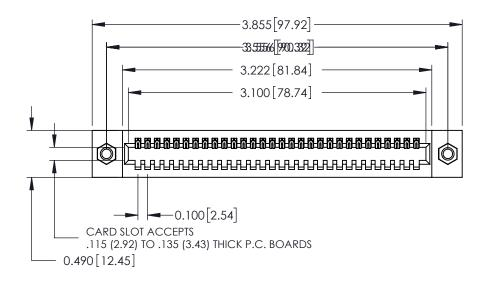
## **Contact Detail**

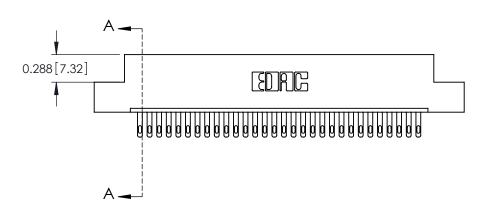
500-Wire Hole .050x.025(1.27x0.64) - Tail LG=.260(6.60) .100 [2.54] Contact Spacing x .300 [7.62] Row Spacing

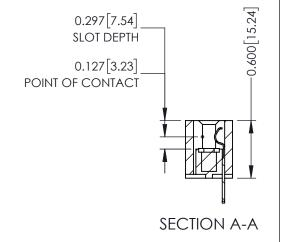
THIS IS A C.A.D. GENERATED DRAWING DO NOT MAKE MANUAL REVISIONS TO MASTER.



ORIGINAL







See Accompanying Page for: **Mounting Options** 

325 Card Edge Connector Part Number: 325-030-500-107

YOUR CONNECTION TO QUALITY & SERVICE

**EDAC INC** TORONTO, ONTARIO CANADA

THESE DRAWINGS AND SPECIFICATIONS ARE THE PROPERTY OF EDAC INC.,AND SHALL NOT BE REPRODUCED, OR COPIED OR USED AS THE BASIS FOR THE MANUFACTURE OR SALE OF APPARATUS WITHOUT WRITTEN PERMISSION.

ACAD REFERENCE NO.	325 ENG MASTER			
DRAWN: J.LEE	DATE: O	DATE: OCT. 06/09		
CHECKED:	DATE:			
SCALE: NTS	SHEET	1 <b>OF</b> 2		
DRAWING NUMBER		ISSUE		
325 Assembly	1			

THIS IS A C.A.D. GENERATED DRAWING DO NOT MAKE MANUAL REVISIONS TO MASTER.



ORIGINAL (1)



	325 Card Edge Connector Mounting Options		ACAD REFERENCE NO.  DRAWN: J.LEE  CHECKED:		325 ENG MASTER  DATE: OCT. 06/09  DATE:	
	EDAC INC TORONTO, ONTARIO	THESE DRAWINGS AND SPECIFICATIONS ARE THE PROPERTY OF EDAC INC.,AND SHALL NOT BE REPRODUCED,OR COPIED OR USED AS THE BASIS FOR THE MANUFACTURE OR SALE OF APPARATUS WITHOUT WRITTEN PERMISSION.	SCALE:	NTS	SHEET	2 <b>OF</b> 2
			DRAWING NUMBER			ISSUE
	YOUR CONNECTION TO QUALITY & SERVICE		325 Assembly		1	