Mounting Option

08-#4-40 Unified Threaded Inserts

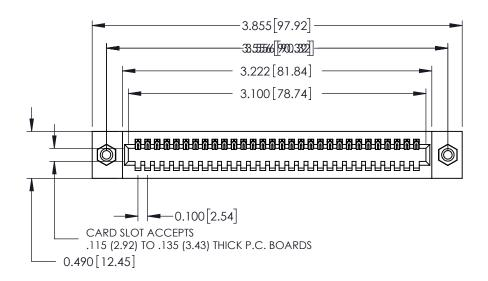
Contact Detail

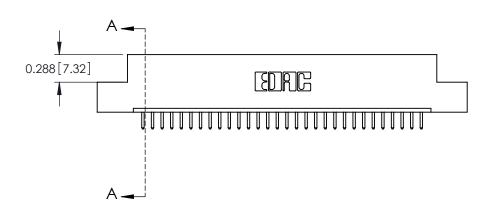
520-P.C. Tail .025 Sq.(0.64 Sq.) - Tail LG=.175(4.45) .100 [2.54] Contact Spacing x .300 [7.62] Row Spacing

THIS IS A C.A.D. GENERATED DRAWING DO NOT MAKE MANUAL REVISIONS TO MASTER.



ORIGINAL





0.600[15.24] 0.297 7.54 SLOT DEPTH 0.127[3.23] POINT OF CONTACT SECTION A-A

ACAD REFERENCE NO.

See Accompanying Page for: **Mounting Options**

325 Card Edge Connector Part Number: 325-030-520-108

YOUR CONNECTION TO QUALITY & SERVICE

EDAC INC TORONTO, ONTARIO CANADA

THESE DRAWINGS AND SPECIFICATIONS ARE THE PROPERTY OF EDAC INC.,AND SHALL NOT BE REPRODUCED, OR COPIED OR USED AS THE BASIS FOR THE MANUFACTURE OR SALE OF APPARATUS WITHOUT WRITTEN PERMISSION.

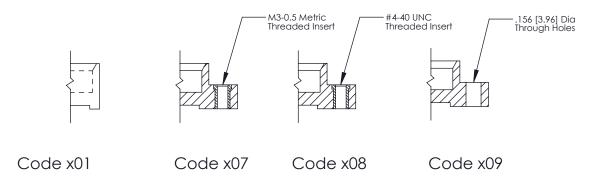
DRAWN: J.LEE	DATE: O	CT. 06/09
CHECKED:	DATE:	
SCALE: NTS	SHEET	OF 2
DRAWING NUMBER		ISSUE
325 Assembly		1

325 ENG MASTER

THIS IS A C.A.D. GENERATED DRAWING DO NOT MAKE MANUAL REVISIONS TO MASTER.



ORIGINAL (1)



	325 Card Edge Connector Mounting Options			ACAD REFERENCE NO. DRAWN: J.LEE CHECKED:		325 ENG MASTER DATE: OCT. 06/09 DATE:	
	EDAC INC TORONTO, ONTARIO CANADA YOUR CONNECTION TO QUALITY & SERVICE	THESE DRAWINGS AND SPECIFICATIONS ARE THE PROPERTY OF EDAC INC.,AND SHALL NOT BE REPRODUCED,OR COPIED OR USED AS THE BASIS FOR THE MANUFACTURE OR SALE OF APPARATUS WITHOUT WRITTEN PERMISSION.	SCALE:	NTS	SHEET	2 OF 2	
			DRAWING NUMBER			ISSUE	
			325 Assembly		1		