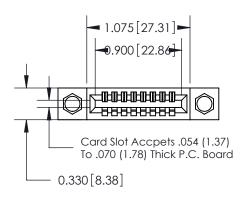
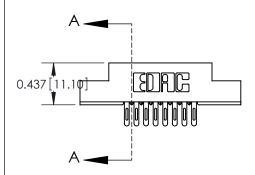
#### **Mounting Option**

04-.156 (3.96) Dia. Mounting Holes

#### **Contact Detail**

500-Wire Hole .050x.013(1.27x0.33) - Tail LG.=.220(5.59) .100 [2.54] Contact Spacing x .140 [3.56] Row Spacing



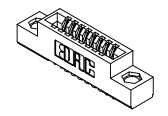


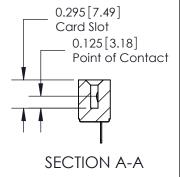
# **See Accompanying Pages for:**

- **Mounting Options**
- **Features and Specifications**

**Contact Bend Details** 







341/391 Series Card Edge Connector
Part Number: 341-008-500-104



ACAD REFERENCE NO. 341 ENG MASTER				
DRAWN: J.LEE	DATE: SEPT. 03/09			
CHECKED:	DATE:			
SCALE: NTS	SHEET 1 OF 3			
DRAWING NUMBER	ISSUE			

341 Assembly

ORIGINAL

1

#### **Bend Detail**







## **Mounting Options**



341/391 Series Card Edge Connector Bend Detail and Mounting Options		ACAD REFERENCE NO. 341 ENG MASTER			
		DRAWN: J.LEE	DATE: SE	PT. 03/09	
		CHECKED:	DATE:		
EDAC INC	I (		SHEET 2 OF 3		
	TORONTO, ONTARIO CANADA  TION TO QUALITY & SERVICE  TORONTO, ONTARIO ARE THE PROPERTY OF EDAC INC., AND SHALL NOT BE REPRODUCED, OR COPIED OR USED AS THE BASIS FOR THE MANUFACTURE OR SALE OF APPARATUS WITHOUT WRITTEN PERMISSION.	DRAWING NUMBER		ISSUE	
		341 Assembly		1	

ISSUE NUM

ORIGINAL

## **Features**

- UL Recognized
- .100 (2.54) Contact Spacing x .140 (3.56) Row Spacing
- Accepts .062 (1.57) Nominal Thickness P.C. Board
- Low Profile Insulator Body .437 (12.01)
- Contact Termination Options include P.C. Tail, Wire Hole, and Extender Board Bends
- Single or Dual Row Configurations
- Variety of Mounting Options
- Accepts Between Contact and In-Contact Polarizing Keys

## **Specifications**

- Insulator Material: Thermoplastic Polyester, UL 94V-0
- Contact Material: Copper, Nickel, Tin Alloy CA-725
- Contact Plating: Gold on the Mating Area, Tin on the Contact Tails, Nickel Underplate
- Current Rating: 3 Amperes Continuous
- Contact Resistance: 10 Milliohms Maximum
- Dielectric Withstanding Voltage: 1200 V AC rms at Sea Level Between Adjacent Contacts
- Insulation Resistance: 5000 Megohms Minimum
- Operating Temperature: -65 to +105 Degrees C
- Insertion Force: 16 oz (4.45 N) Maximum per Contact Pair when Tested with a .070 (1.78) Thick Gauge
- Withdrawal Force: 1 oz (0.28 N) Minimum per Contact Pair when Tested with a .054 (1.37) Thick Gauge

	341/391 Series Card Edge Connector Features and Specifications		ACAD REFERENCE NO. 341 ENG MASTER				
			DRAWN:	J.LEE	DATE: SEF	T. 03/09	
			CHECKED:		DATE:		
			THESE DRAWINGS AND SPECIFICATIONS	SCALE:	NTS	SHEET :	3 OF 3
		DRONTO, ONTARIO	ARE THE PROPERTY OF EDAC INC.,AND SHALL NOT BE REPRODUCED,OR COPIED OR USED AS THE BASIS FOR THE	DRAWING	NUMBER		ISSUE
		MANUFACTURE OR SALE OF APPARATUS	3	41 Assembly		1	