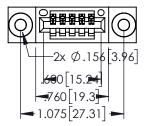
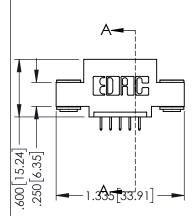
<u>Contact Dimensions:</u>
525-P.C. Tail .018 Sq.(0.46 Sq.) - Tail LG=.150(3.81)
.100 (2.54) Contact Spacing x .200 (5.08) Row Spacing



..330[8.38] CARD SLOT .160[4.06] POINT OF CONTACT

1





345/395 SERIES CARD EDGE CONNECTOR PART NUMBER: 345-005-525-403

YOUR CONNECTION TO QUALITY & SERVICE

1:1 SHEET 1 OF 2 345-ENG-MASTER

DRAWN: R.STA.MONICA

**SECTION A-A** 

345-ENG-MASTER

DATE:MAY.16/2017

INSULATOR MATERIAL: THERMOPLASTIC PBT BLACK, UL 94V-0

CONTACT MATERIAL; COPPER TIN ALLOY

CONTACT PLATING: GOLD ON THE MATING AREA, TIN PLATING ON THE CONTACT TAILS, NICKEL UNDERPLATE



.157 [4]

.107 [2.72] .082 [2.08]

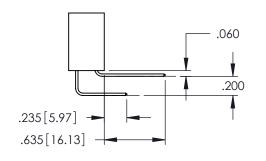
.232 [5.89] .125(3.18) to .210(5.33) Outside Tails .045(1.14) to .060(1.52)

.125(3.18) to .210(5.33) Outside Tails .045(1.14) to .060(1.52)

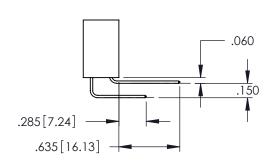
Between Tails

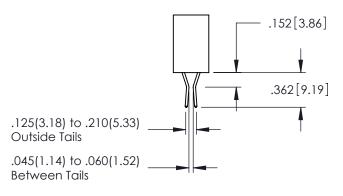
**Contact Code 555** 

**Contact Code 556** 



Between Tails





## **Contact Code 558**

## **Contact Code 559**

## Contact Code 560

INSULATOR MATERIAL: THERMOPLASTIC POLYESTER, UL 94V-0 DAP MATERIAL AVAILABLE UPON REQUEST

CONTACT MATERIAL; COPPER ALLOY CONTACT PLATING: GOLD ON THE MATING AREA, TIN PLATING ON THE CONTACT TAILS, NICKEL UNDERPLATE

## 345/395 SERIES CARD EDGE CONNECTOR CONTACT CODE 555,556,558,559,560 DIMENSIONS

YOUR CONNECTION TO QUALITY & SERVICE

	ACAD REFERENCE NO. 345-ENG-MASTER			
	DRAWN: R.STA.MONICA		DATE:MAY.16/2017	
	CHECKED:		DATE:	
	SCALE:	1:1	SHEET	2 OF 2
D	DRAWING NUMBER			ISSUE

345-ENG-MASTER