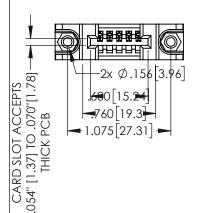
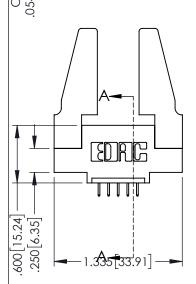
<u>Contact Dimensions:</u>
525-P.C. Tail .018 Sq.(0.46 Sq.) - Tail LG=.150(3.81)
.100 (2.54) Contact Spacing x .200 (5.08) Row Spacing

1





INSULATOR MATERIAL: THERMOPLASTIC PBT BLACK, UL 94V-0

CONTACT MATERIAL; COPPER TIN ALLOY CONTACT PLATING: GOLD ON THE MATING AREA, TIN PLATING ON THE CONTACT TAILS, NICKEL UNDERPLATE

345/395 SERIES CARD EDGE CONNECTOR
PART NUMBER: 345-005-525-488



ACAD REFERENCE NO. 345-ENG-MASTER				
DRAWN: R.STA.MONICA	DATE: MAY	.16/2017		
CHECKED:	DATE:			
SCALE: 1:1	SHEET 1	OF 2		
DRAWING NUMBER		ISSUE		
345-FNG-MASTER		1		

.160[4.06] POINT OF CONTACT CARD SLOT 330 8.38

SECTION A-A



.157 [4]

.107 [2.72] .082 [2.08]

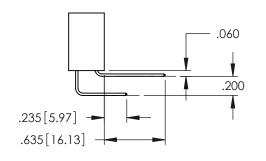
.232 [5.89] .125(3.18) to .210(5.33) Outside Tails .045(1.14) to .060(1.52)

.125(3.18) to .210(5.33) Outside Tails .045(1.14) to .060(1.52)

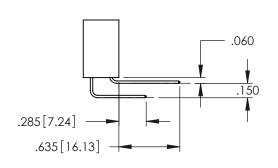
Between Tails

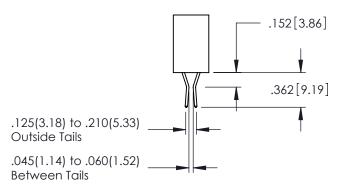
Contact Code 555

Contact Code 556



Between Tails





Contact Code 558

Contact Code 559

Contact Code 560

INSULATOR MATERIAL: THERMOPLASTIC POLYESTER, UL 94V-0 DAP MATERIAL AVAILABLE UPON REQUEST

CONTACT MATERIAL; COPPER ALLOY CONTACT PLATING: GOLD ON THE MATING AREA, TIN PLATING ON THE CONTACT TAILS, NICKEL UNDERPLATE

345/395 SERIES CARD EDGE CONNECTOR CONTACT CODE 555,556,558,559,560 DIMENSIONS

YOUR CONNECTION TO QUALITY & SERVICE

	ACAD REFE	G-MASTER			
	DRAWN: R.STA.MONICA		DATE:MAY.16/2017		
	CHECKED:		DATE:		
	SCALE:	1:1	SHEET	2 OF 2	
D	DRAWING N	UMBER		ISSUE	

345-ENG-MASTER