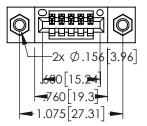
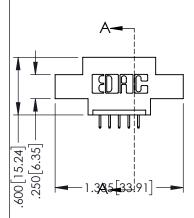
Contact Dimensions: 525-P.C. Tail .018 Sq.(0.46 Sq.) - Tail LG=.150(3.81) .100 (2.54) Contact Spacing x .200 (5.08) Row Spacing

1





345/395 SERIES CARD EDGE CONNECTOR PART NUMBER: 345-005-525-607

YOUR CONNECTION TO QUALITY & SERVICE

| | CHECKED: | | DATE: | |
|---|----------|--------|---------|--------|
| | SCALE: | 1:1 | SHEET 1 | 1 OF 2 |
|) | DRAWING | NUMBER | | ISSUE |
| | 34 | 1 | | |
| | | | | |

DRAWN: R.STA.MONICA

INSULATOR MATERIAL: THERMOPLASTIC PBT BLACK, UL 94V-0

CONTACT MATERIAL; COPPER TIN ALLOY

CONTACT PLATING: GOLD ON THE MATING AREA, TIN PLATING ON THE CONTACT TAILS, NICKEL UNDERPLATE

..330[8.38] CARD SLOT .160[4.06] POINT OF CONTACT

SECTION A-A

345-ENG-MASTER

DATE:MAY.16/2017



.157 [4]

.107 [2.72] .082[2.08]

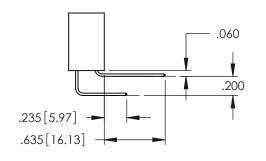
.232 [5.89] .125(3.18) to .210(5.33) Outside Tails .045(1.14) to .060(1.52)

.125(3.18) to .210(5.33) Outside Tails .045(1.14) to .060(1.52)

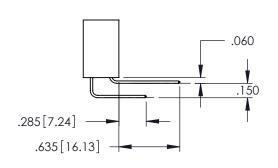
Between Tails

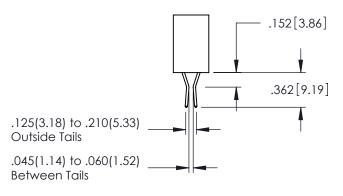
Contact Code 555

Contact Code 556



Between Tails





Contact Code 558

Contact Code 559

Contact Code 560

INSULATOR MATERIAL: THERMOPLASTIC POLYESTER, UL 94V-0 DAP MATERIAL AVAILABLE UPON REQUEST

CONTACT MATERIAL; COPPER ALLOY CONTACT PLATING: GOLD ON THE MATING AREA, TIN PLATING ON THE CONTACT TAILS, NICKEL UNDERPLATE

345/395 SERIES CARD EDGE CONNECTOR CONTACT CODE 555,556,558,559,560 DIMENSIONS

YOUR CONNECTION TO QUALITY & SERVICE

| | ACAD REFERENCE NO. 345-ENG-MASTER | | | | | |
|---|-----------------------------------|-----|------------------|--------|--|--|
| | DRAWN: R.STA.MONICA | | DATE:MAY.16/2017 | | | |
| | CHECKED: | | DATE: | | | |
| | SCALE: | 1:1 | SHEET | 2 OF 2 | | |
| D | DRAWING NUMBER | | | ISSUE | | |

345-ENG-MASTER