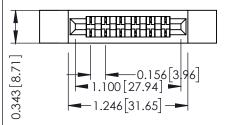
Mounting Option Contact Detail

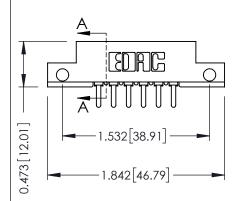
.128 (3.25) Dia. Side Mounting Holes PC Tail .046x.014(1.17x0.36) - Tail LG=.213(5.41)
.156 [3.96] Contact Spacing x .200 [5.08] Row Spacing

THIS IS A C.A.D. GENERATED DRAWING DO NOT MAKE MANUAL REVISIONS TO MASTER.



ORIGINAL (1)





## **See Accompanying Pages for:**

- Contact Bend Details
- Mounting Options

## SECTION A-A

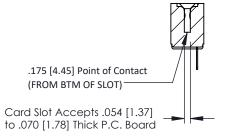
307 ENG MASTER

DATE: AUG. 11/09

SHEET 1 OF 3

**ISSUE** 

DATE:



| T                           |  |
|-----------------------------|--|
| T                           |  |
| DRAWING NUMBER 307 Assembly |  |
|                             |  |



