Mounting Option #4-40 Unified Threaded Inserts **Contact Detail**

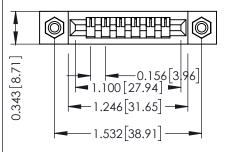
PC Tail .023x.013(0.58x0.33) - Tail LG=.213(5.41) .156 [3.96] Contact Spacing x .200 [5.08] Row Spacing

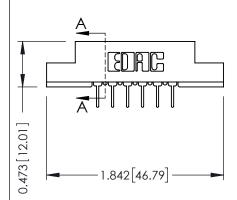
THIS IS A C.A.D. GENERATED DRAWING DO NOT MAKE MANUAL REVISIONS TO MASTER.



ISSUE NUMBER 1

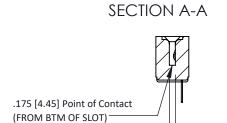
ORIGINAL





See Accompanying Pages for:

- **Contact Bend Details**
- **Mounting Options**



Card Slot Accepts .054 [1.37] to .070 [1.78] Thick P.C. Board

DRAWN:

SCALE:

CHECKED:

ACAD REFERENCE NO.

NTS

DRAWING NUMBER

J.LEE

307 Assembly

307 ENG MASTER

OF 3

ISSUE

DATE: AUG. 11/09

DATE:

SHEET 1

307 / 357 Card Edge Connector		
Part Number: 357-006-431-108		
	EDAC INC	THESE DRAWINGS AND SPECIFICATIONS
	TORONTO, ONTARIO	ARE THE PROPERTY OF EDAC INC.,AND SHALL NOT BE REPRODUCED,OR COPIED
	CANADA	OR USED AS THE BASIS FOR THE

YOUR CONNECTION TO QUALITY & SERVICE

MANUFACTURE OR SALE OF APPARATUS

WITHOUT WRITTEN PERMISSION.



