Mounting Option
.128 (3.25) Dia. Mounting Holes

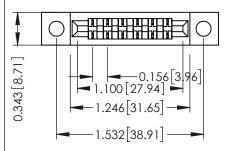
Contact Detail

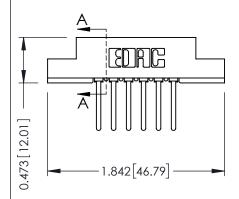
Wire Wrap .046x.014(1.17x0.36) - Tail LG=.495(12.57) .156 [3.96] Contact Spacing x .200 [5.08] Row Spacing

THIS IS A C.A.D. GENERATED DRAWING DO NOT MAKE MANUAL REVISIONS TO MASTER.



ORIGINAL (1)





See Accompanying Pages for:

- Contact Bend Details
- Mounting Options

SECTION A-A

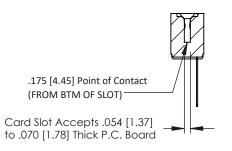
307 ENG MASTER

DATE: AUG. 11/09

SHEET 1 OF 3

ISSUE

DATE:



307 / 357 Card Edge Connector			ACAD REFERENCE NO.	
Part Number: 357-006-441-102			DRAWN:	J.LEE
			CHECKED:	
YOUR CONNECTION TO	EDAC INC	THESE DRAWINGS AND SPECIFICATIONS ARE THE PROPERTY OF EDAC INC.,AND SHALL NOT BE REPRODUCED,OR COPIED OR USED AS THE BASIS FOR THE MANUFACTURE OR SALE OF APPARATUS WITHOUT WRITTEN PERMISSION.	SCALE:	NTS
	TORONTO, ONTARIO		DRAWING NUMBER	
	CANADA QUALITY & SERVICE		3	307 Assembly



