Mounting Option
M3-0.5 Metric Threaded Inserts

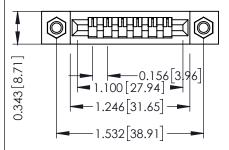
Contact Detail

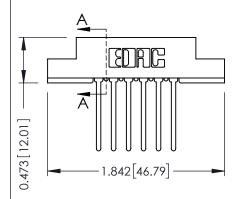
Wire Wrap .046x.013(1.17x0.33) - Tail LG=.708(17.98) .156 [3.96] Contact Spacing x .200 [5.08] Row Spacing

THIS IS A C.A.D. GENERATED DRAWING DO NOT MAKE MANUAL REVISIONS TO MASTER.



ORIGINAL (1)





See Accompanying Pages for:

- Contact Bend Details
- Mounting Options

SECTION A-A

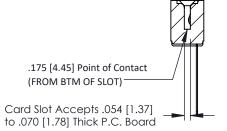
307 ENG MASTER

DATE: AUG. 11/09

SHEET 1 OF 3

ISSUE

DATE:



307 / 357 Card Edge Connector Part Number: 357-006-445-107		ACAD REFERENCE NO.	
		DRAWN:	J.LEE
		CHECKED:	
EDAC INC TORONTO, ONTARIO CANADA YOUR CONNECTION TO QUALITY & SERVICE	THESE DRAWINGS AND SPECIFICATIONS ARE THE PROPERTY OF EDAC INC., AND SHALL NOT BE REPRODUCED, OR COPIED OR USED AS THE BASIS FOR THE MANUFACTURE OR SALE OF APPARATUS WITHOUT WRITTEN PERMISSION.	SCALE:	NTS
		DRAWING NUMBER	
		(307 Assembly



