Mounting Option
#4-40 Unified Threaded Inserts

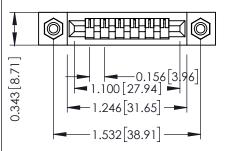
**Contact Detail** 

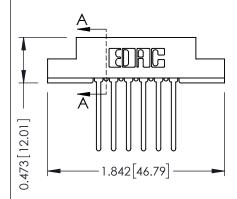
Wire Wrap .046x.013(1.17x0.33) - Tail LG=.708(17.98) .156 [3.96] Contact Spacing x .200 [5.08] Row Spacing

THIS IS A C.A.D. GENERATED DRAWING DO NOT MAKE MANUAL REVISIONS TO MASTER.



ORIGINAL





## **See Accompanying Pages for:**

- Contact Bend Details
- Mounting Options

SECTION A-A

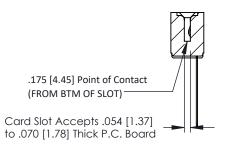
307 ENG MASTER

DATE: AUG. 11/09

SHEET 1 OF 3

**ISSUE** 

DATE:



307 / 357 Card Edge Connector			ACAD REFERENCE NO.	
Part Number: 357-006-445-108			DRAWN:	J.LEE
			CHECKED:	
	EDAC INC	THESE DRAWINGS AND SPECIFICATIONS ARE THE PROPERTY OF EDAC INC, AND SHALL NOT BE REPRODUCED, OR COPIED OR USED AS THE BASIS FOR THE MANUFACTURE OR SALE OF APPARATUS WITHOLIT WRITTEN PERMISSION	SCALE:	NTS
	DRONTO, ONTARIO		DRAWING NUMBER	
YOUR CONNECTION TO QUA	CANADA ALITY & SERVICE		3	307 Assembly



