Mounting Option
#4-40 Unified Threaded Inserts

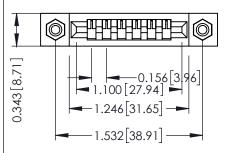
**Contact Detail** 

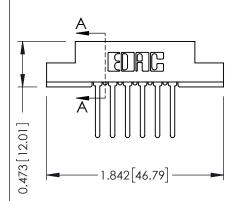
Wire Wrap .046x.013(1.17x0.33) - Tail LG=.520(13.21) .156 [3.96] Contact Spacing x .200 [5.08] Row Spacing

THIS IS A C.A.D. GENERATED DRAWING DO NOT MAKE MANUAL REVISIONS TO MASTER.



ISSUE NUMBER
ORIGINAL (1)





## **See Accompanying Pages for:**

- Contact Bend Details
- Mounting Options

SECTION A-A

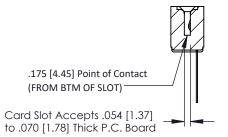
307 ENG MASTER

DATE: AUG. 11/09

SHEET 1 OF 3

**ISSUE** 

DATE:



307 / 357 Card Edge Connector Part Number: 357-006-447-108		ACAD REFERENCE NO.	
		DRAWN: J.LEE	Ī
		CHECKED:	Ī
EDAC INC TORONTO, ONTARIO CANADA	THESE DRAWINGS AND SPECIFICATIONS ARE THE PROPERTY OF EDAC INC., AND SHALL NOT BE REPRODUCED, OR COPIED OR USED AS THE BASIS FOR THE MANUFACTURE OR SALE OF APPARATUS WITHOUT WRITTEN PERMISSION.	SCALE: NTS	Ī
		DRAWING NUMBER	
		307 Assembly	
YOUR CONNECTION TO QUALITY & SERVICE		,	



