Mounting Option
.128 (3.25) Dia. Mounting Holes

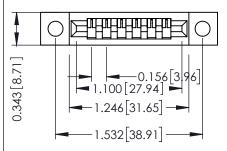
Contact Detail

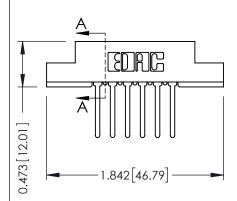
Wire Wrap .046x.013(1.17x0.33) - Tail LG=.520(13.21) .156 [3.96] Contact Spacing x .200 [5.08] Row Spacing

THIS IS A C.A.D. GENERATED DRAWING DO NOT MAKE MANUAL REVISIONS TO MAS ER.

1220F NOMBER

ORIGINAL





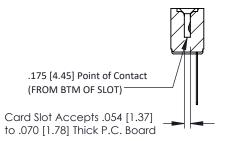
See Accompanying Pages for:

- Contact Bend Details
- Mounting Options

SECTION A-A

307 ENG MASTER
DATE: AUG. 11/09

SHEET 1 OF 3



30/ / 35/ Cara Eage Connector Part Number: 357-006-547-102		ACAD REFERENCE NO.	
		DRAWN:	J.LEE
		CHECKED:	
TORONTO, ONTARIO CANADA	THESE DRAWINGS AND SPECIFICATIONS ARE THE PROPERTY OF EDAC INC.,AND SHALL NOT BE REPRODUCED,OR COPIED OR USED AS THE BASIS FOR THE MANUFACTURE OR SALE OF APPARATUS WITHOUT WRITTEN PERMISSION.	SCALE:	NTS
		DRAWING	NUMBER
		3	307 Assembly



