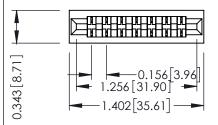
Mounting Option
No Mounting Lugs

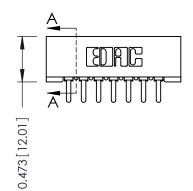
Contact Detail

PC Tail .046x.014(1.17x0.36) - Tail LG=.213(5.41) .156 [3.96] Contact Spacing x .200 [5.08] Row Spacing THIS IS A C.A.D. GENERATED DRAWING DO NOT MAKE MANUAL REVISIONS TO MASTER.



ORIGINAL (1)





See Accompanying Pages for:

- Contact Bend Details
- Mounting Options

SECTION A-A

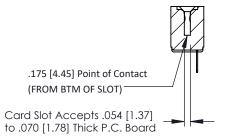
307 ENG MASTER

DATE: AUG. 11/09

SHEET 1 OF 3

ISSUE

DATE:



307 / 357 Card Edge Connector Part Number: 357-007-421-101			ACAD REFERENCE NO.	
			DRAWN:	J.LEE
			CHECKED:	
EDAC	INC	THESE DRAWINGS AND SPECIFICATIONS ARE THE PROPERTY OF EDAC INC., AND SHALL NOT BE REPRODUCED, OR COPIED OR USED AS THE BASIS FOR THE MANUFACTURE OR SALE OF APPARATUS WITHOUT WRITTEN PERMISSION.	SCALE:	NTS
	TORONTO, ONTARIO CANADA		DRAWING NUMBER	
YOUR CONNECTION TO QUALITY & S			3	307 Assembly
TOOK CONNECTION TO QUALITY & SERVICE		WITHOUT WRITTEN PERMISSION.	-	



