**Mounting Option** 

**Contact Detail** 

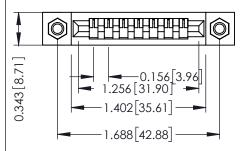
M3-0.5 Metric Threaded Inserts

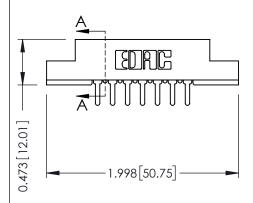
PC Tail .046x.013(1.17x0.33) - Tail LG=.213(5.41) .156 [3.96] Contact Spacing x .200 [5.08] Row Spacing

THIS IS A C.A.D. GENERATED DRAWING DO NOT MAKE MANUAL REVISIONS TO MASTER.



ORIGINAL

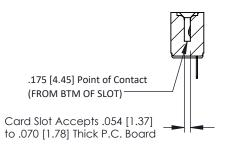




## **See Accompanying Pages for:**

- **Contact Bend Details**
- **Mounting Options**

## SECTION A-A



| 307 / 357 Card Edge Connector |                              |   |  |  |
|-------------------------------|------------------------------|---|--|--|
| Part Number: 357-007-425-107  |                              |   |  |  |
|                               | EDAC INC<br>TORONTO, ONTARIO | THESE DRAWINGS AND SPECIFICATIONS ARE THE PROPERTY OF EDAC INC.,AND SHALL NOT BE REPRODUCED,OR COPIED |  |  |
|                               | CANADA                       | OR USED AS THE BASIS FOR THE  |  |  |

YOUR CONNECTION TO QUALITY & SERVICE

| ctor  | ACAD REFERENCE NO. | 307 ENG MASTER   |       |
|---|--------------------|------------------|-------|
| 07  | DRAWN: J.LEE       | DATE: AUG. 11/09 |       |
|   | CHECKED:           | DATE:            |       |
| THESE DRAWINGS AND SPECIFICATIONS ARE THE PROPERTY OF EDAC INC.,AND SHALL NOT BE REPRODUCED,OR COPIED OR USED AS THE BASIS FOR THE MANUFACTURE OR SALE OF APPARATUS WITHOUT WRITTEN PERMISSION. | SCALE: NTS         | SHEET            | OF 3  |
|   | DRAWING NUMBER     |                  | ISSUE |
|   | 307 Assembly       |                  | 1     |



