Mounting Option

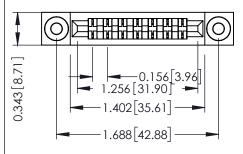
Contact Detail

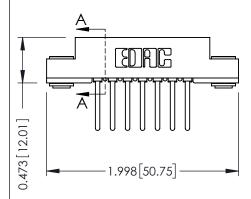
Wire Wrap .046x.014(1.17x0.36) - Tail LG=.495(12.57) .116 (2.95) I.D. Floating Eyelets .156 [3.96] Contact Spacing x .200 [5.08] Row Spacing

THIS IS A C.A.D. GENERATED DRAWING DO NOT MAKE MANUAL REVISIONS TO MASTER.



ISSUE NUMBER ORIGINAL

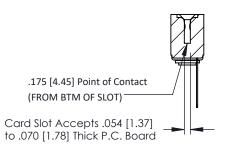




See Accompanying Pages for:

- **Contact Bend Details**
- **Mounting Options**

SECTION A-A



307 / 357 Card Edge Connector				
Part Number: 357-007-441-103				
	EDAC INC	THESE DRAWINGS AND SPECIFICATIO		

YOUR CONNECTION TO QUALITY & SERVICE

TORONTO, ONTARIO CANADA

SHALL NOT BE REPRODUCED, OR COPIED OR USED AS THE BASIS FOR THE MANUFACTURE OR SALE OF APPARATUS WITHOUT WRITTEN PERMISSION.

ACAD REFERENCE NO.	307 ENG MASTER
DRAWN: J.LEE	DATE: AUG. 11/09
CHECKED:	DATE:
SCALE: NTS	SHEET 1 OF 3
DRAWING NUMBER	ISSUE
307 Assembly	1



