Mounting Option No Mounting Lugs **Contact Detail**

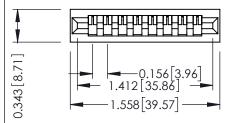
PC Tail .046x.013(1.17x0.33) - Tail LG=.213(5.41) .156 [3.96] Contact Spacing x .200 [5.08] Row Spacing

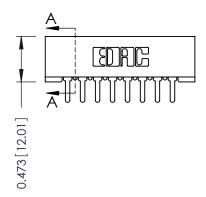
THIS IS A C.A.D. GENERATED DRAWING DO NOT MAKE MANUAL REVISIONS TO MASTER.



ISSUE NUMBER ORIGINAL

1





See Accompanying Pages for:

- **Contact Bend Details**
- **Mounting Options**

SECTION A-A

307 ENG MASTER

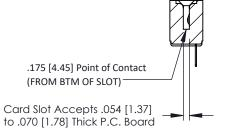
OF 3

ISSUE

DATE: AUG. 11/09

DATE:

SHEET 1



J.LEE

ACAD REFERENCE NO. 307 / 357 Card Edge Connector DRAWN: Part Number: 357-008-425-101 CHECKED: SCALE: NTS **EDAC INC** THESE DRAWINGS AND SPECIFICATIONS ARE THE PROPERTY OF EDAC INC.,AND TORONTO, ONTARIO SHALL NOT BE REPRODUCED, OR COPIED DRAWING NUMBER CANADA OR USED AS THE BASIS FOR THE MANUFACTURE OR SALE OF APPARATUS 307 Assembly

WITHOUT WRITTEN PERMISSION.

YOUR CONNECTION TO QUALITY & SERVICE



