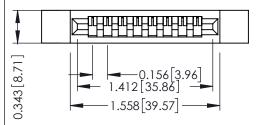
Mounting Option Contact Detail

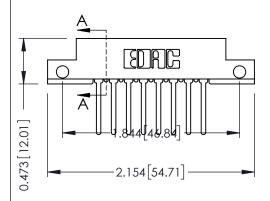
.128 (3.25) Dia. Side Mounting Holes Wire Wrap .046x.013(1.17x0.33) - Tail LG=.520(13.21)
.156 [3.96] Contact Spacing x .200 [5.08] Row Spacing

THIS IS A C.A.D. GENERATED DRAWING DO NOT MAKE MANUAL REVISIONS TO MASTER.



ISSUE NUMBER
ORIGINAL (1)



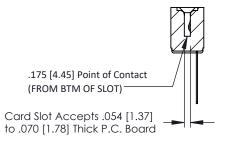


See Accompanying Pages for:

- Contact Bend Details
- Mounting Options

SECTION A-A

307 ENG MASTER



| | 307 / 357 Card Edge (| 07 / 357 Card Edge Connector | | | ACAD REFERENCE NO. | |
|--|------------------------------|------------------------------|---|----------|--------------------|--|
| | Part Number: 357-008-447-112 | | | DRAWN: | J.LEE | |
| | | | | CHECKED: | | |
| | EDAC II | NC | THESE DRAWINGS AND SPECIFICATIONS ARE THE PROPERTY OF EDAC INCAND | SCALE: | NTS | |
| | TORONTO, OI | TORONTO, ONTARIO | SHALL NOT BE REPRODUCED, OR COPIED | DRAWING | NUMBER | |

TORONTO, ONTARIO
CANADA
YOUR CONNECTION TO QUALITY & SERVICE

ARE THE F
SHALL NO'
OR USED MANUFAC'
WITHOUT WIT

THESE DRAWINGS AND SPECIFICATIONS ARE THE PROPERTY OF EDAC INC.,AND SHALL NOT BE REPRODUCED,OR COPIED OR USED AS THE BASIS FOR THE MANUFACTURE OR SALE OF APPARATUS WITHOUT WRITTEN PERMISSION.

| DRAWN: J.LEE | DATE: AUG. 11/09 | | | |
|----------------|------------------|--|--|--|
| CHECKED: | DATE: | | | |
| SCALE: NTS | SHEET 1 OF 3 | | | |
| DRAWING NUMBER | ISSUE | | | |
| 307 Assembly | 1 | | | |



