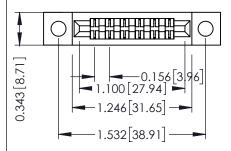
Mounting Option
.128 (3.25) Dia. Mounting Holes

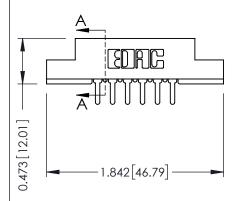
Contact Detail

PC Tail .046x.013(1.17x0.33) - Tail LG=.213(5.41) .156 [3.96] Contact Spacing x .200 [5.08] Row Spacing THIS IS A C.A.D. GENERATED DRAWING DO NOT MAKE MANUAL REVISIONS TO MAS ER.

1220F NOWBEK

ORIGINAL





See Accompanying Pages for:

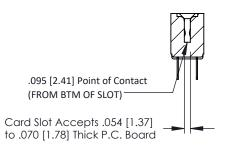
- Contact Bend Details
- Mounting Options

SECTION A-A

307 ENG MASTER

DATE: AUG. 11/09

SHEET 1 OF 3



20/ / 35/ Cara Eage Connector Part Number: 357-012-420-202		ACAD REFERENCE NO.	
		DRAWN: J.LE	EE
		CHECKED:	
EDAC INC TORONTO, ONTARIO CANADA	THESE DRAWINGS AND SPECIFICATIONS ARE THE PROPERTY OF EDAC INC.,AND SHALL NOT BE REPRODUCED,OR COPIED OR USED AS THE BASIS FOR THE	SCALE: NTS	
		DRAWING NUME	BER
OUR CONNECTION TO QUALITY & SERVI	MANUFACTURE OR SALE OF APPARATUS	307 Ass	embly



