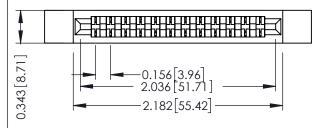
Mounting Option Contact Detail

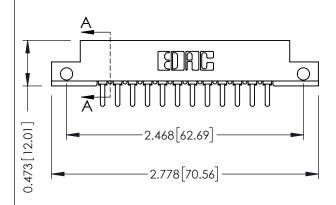
.128 (3.25) Dia. Side Mounting Holes PC Tail .046x.014(1.17x0.36) - Tail LG=.213(5.41)
.156 [3.96] Contact Spacing x .200 [5.08] Row Spacing

THIS IS A C.A.D. GENERATED DRAWING DO NOT MAKE MANUAL REVISIONS TO MASTER.



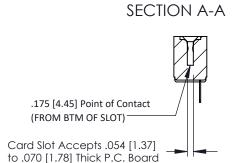
ISSUE NUMBER
ORIGINAL





See Accompanying Pages for:

- Contact Bend Details
- Mounting Options



ACAD REFERENCE NO.

307 / 357 Card Edge Connector
Part Number: 357-012-421-112

EDAC INC
TORONTO, ONTARIO
SHALL NOT BE REPE

YOUR CONNECTION TO QUALITY & SERVICE

CANADA

THESE DRAWINGS AND SPECIFICATIONS ARE THE PROPERTY OF EDAC INC.,AND SHALL NOT BE REPRODUCED, OR COPIED OR USED AS THE BASIS FOR THE MANUFACTURE OR SALE OF APPARATUS WITHOUT WRITTEN PERMISSION.

DRAWN: J.LEE DATE: AUG. 11/09

CHECKED: DATE:

SCALE: NTS SHEET 1 OF 3

DRAWING NUMBER ISSUE

307 Assembly 1

307 ENG MASTER



