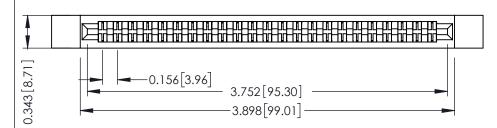
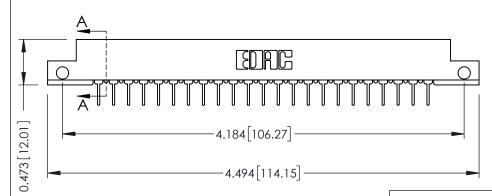
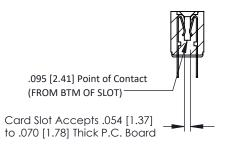
Mounting Option Contact Detail

.128 (3.25) Dia. Side Mounting Holes PC Tail .023x.013(0.58x0.33) - Tail LG=.213(5.41) .156 [3.96] Contact Spacing x .200 [5.08] Row Spacing





SECTION A-A



See Accompanying Pages for:

- **Contact Bend Details**
- **Mounting Options**

307 / 357 Card Edge Connector Part Number: 357-046-424-212



307 ENG MASTER J.LEE DATE: AUG. 11/09 NTS SHEET 1 OF 3 307 Assembly



