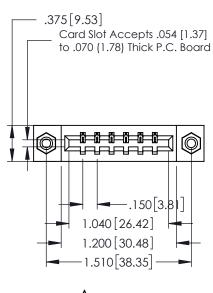
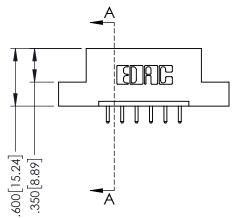
Mounting Option

08-#4-40 Unified Threaded Inserts

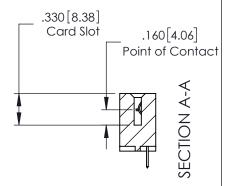




Contact Detail

520-P.C. Tail .030x.018(0.76x0.46) - Tail LG=.175(4.45) .150 [3.81] Contact Spacing x .200 [5.08] Row Spacing





379 Series Card Edge Connector Part Number: 379-006-520-108



SHEET 1 OF 3 NTS 379 Assembly

ACAD REFERENCE NO. 379 ENG MASTER

DATE: OCT. 14/09

J.LEE

See Accompanying Page for:

- **Bend Detail**
- **Mounting Options**









379 Series Card Edge Connector Contact Bend Detail

YOUR CONNECTION TO QUALITY & SERVICE

CANADA

| | ACAD REFERENCE N | . 379 ENG MASTER |
|----|------------------|------------------|
| | DRAWN: J.LEE | DATE: OCT. 14/09 |
| | CHECKED: | DATE: |
| ED | SCALE: NTS | SHEET 2 OF 3 |
| | DRAWING NUMBER | ISSUE |

379 Assembly

THIS IS A C.A.D. GENERATED DRAWING DO NOT MAKE MANUAL REVISIONS TO MASTER



ISSUE NUMBE

ORIGINAL

1



| 379 Series Card Edge Connector | ACAD REFERENCE NO. 379 ENG MASTER |
|--|------------------------------------|
| Mounting Options | DRAWN: J.LEE DATE: OCT. 14/09 |
| Mourning Ophons | CHECKED: DATE: |
| EDAC INC THESE DRAWINGS AND SPI | |
| IORONIO, ONIARIO SHALL NOT BE REPRODUC | CED,OR COPIED DRAWING NUMBER ISSUE |
| YOUR CONNECTION TO QUALITY & SERVICE WITHOUT WRITTEN PERMISS | DE APPARATUS 270 Accombly 1 |