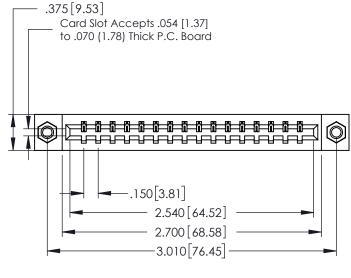
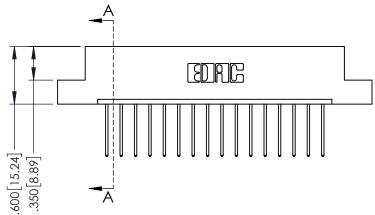
Mounting Option

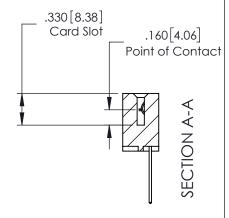
07-M3-0.5 Metric Threaded Inserts

Contact Detail

540-Wire Wrap .025 Sq.(0.64 Sq.) - Tail LG=.560(14.22) .150 [3.81] Contact Spacing x .200 [5.08] Row Spacing







379 Series Card Edge Connector Part Number: 379-016-540-107

See Accompanying Page for: Bend Detail

Mounting Options

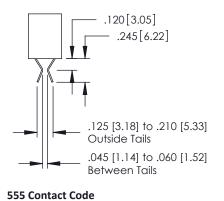
YOUR CONNECTION TO QUALITY & SERVICE

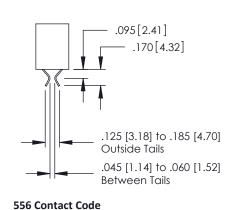
	DRAWN: J.LEE	CT. 14/09			
	CHECKED:	DATE:			
	SCALE: NTS	SHEET	1 OF 3		
D	DRAWING NUMBER		ISSUE		
	379 Assembly		1		

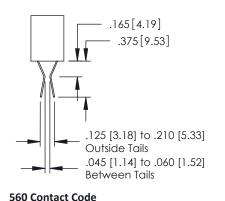
ACAD REFERENCE NO. 379 ENG MASTER



1







379 Series Card Edge	Connector
Contact Bend Detail	

YOUR CONNECTION TO QUALITY & SERVICE

CANADA

WITHOUT WRITTEN PERMISSION.

	ACAD REFERENCE NO	J.LEE DATE: OCT. 14/09 DATE:		
	DRAWN: J.LEE	DATE: OCT. 14/09		
	CHECKED:	DATE:		
	SCALE: NTS	SHEET 2 OF 3		
ED	DRAWING NUMBER	ISSUE		

379 Assembly

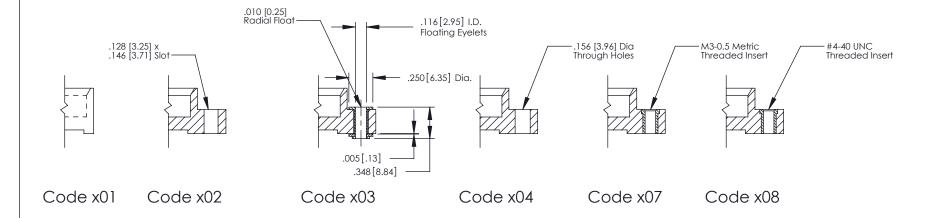
THIS IS A C.A.D. GENERATED DRAWING DO NOT MAKE MANUAL REVISIONS TO MASTER



1220F MOMBER

ORIGINAL

1



379 Series Card Edge Connector			ACAD REFERENCE NO. 379 ENG MASTER			
Mounting Options		DRAWN:	J.LEE	DATE: OCT. 14/09		
		CHECKED:		DATE:		
		THESE DRAWINGS AND SPECIFICATIONS	SCALE:	NTS	SHEET :	3 OF 3
	TORONTO, ONTARIO	ARE THE PROPERTY OF EDAC INC.,AND SHALL NOT BE REPRODUCED,OR COPIED OR USED AS THE BASIS FOR THE MANUFACTURE OR SALE OF APPARATUS WITHOUT WRITTEN PERMISSION.	DRAWING	NUMBER		ISSUE
YOUR CONNECTION TO (II CANADA I		3	379 Assembly		1