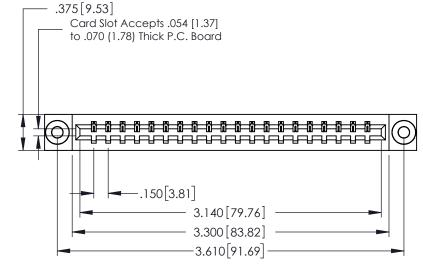
Mounting Option

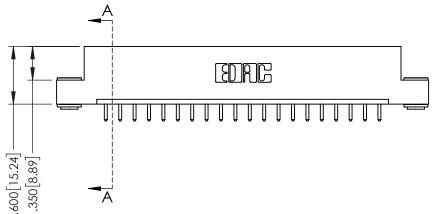
03-.116 (2.95) I.D. Floating Eyelets

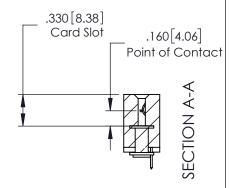
Contact Detail

520-P.C. Tail .030x.018(0.76x0.46) - Tail LG=.175(4.45) .150 [3.81] Contact Spacing x .200 [5.08] Row Spacing









379 Series Card Edge Connector Part Number: 379-020-520-103

See Accompanying Page for:

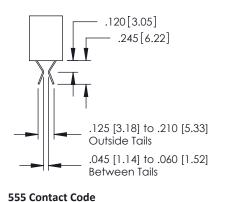
- **Bend Detail**
- **Mounting Options**

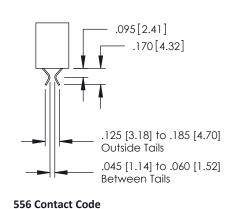
YOUR CONNECTION TO QUALITY & SERVICE

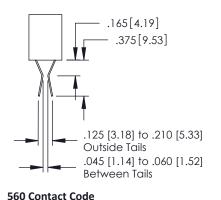
ACAD REFERENCE NO. 379 ENG MASTER J.LEE DATE: OCT. 14/09 SHEET 1 OF 3 NTS

379 Assembly









379 Series Card Edge Connector Contact Bend Detail

YOUR CONNECTION TO QUALITY & SERVICE

CANADA

	ACAD REFERENCE N	. 379 ENG MASTER
	DRAWN: J.LEE	DATE: OCT. 14/09
	CHECKED:	DATE:
ED	SCALE: NTS	SHEET 2 OF 3
	DRAWING NUMBER	ISSUE

379 Assembly

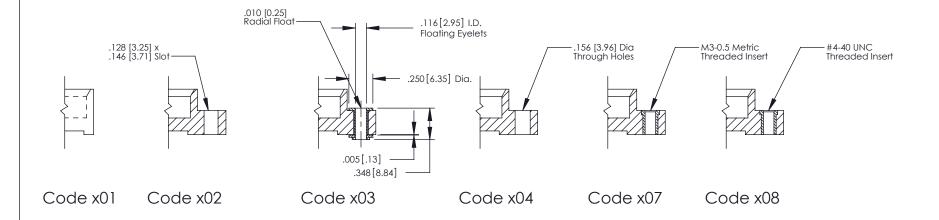
THIS IS A C.A.D. GENERATED DRAWING DO NOT MAKE MANUAL REVISIONS TO MASTER



ISSUE NUMBE

ORIGINAL

1



379 Series Card Edge Connector	ACAD REFERENCE NO. 379 ENG MASTER
Mounting Options	DRAWN: J.LEE DATE: OCT. 14/09
Moorning Ophons	CHECKED: DATE:
EDAC INC THESE DRAWINGS AND SPEC	
IORONIO, ONIARIO SHALL NOT BE REPRODUCE	ED,OR COPIED DRAWING NUMBER ISSUE
YOUR CONNECTION TO QUALITY & SERVICE WITHOUT WRITTEN PERMISSIC	APPARATUS 270 Accomply 1