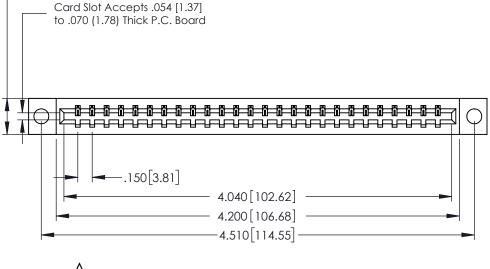
Mounting Option

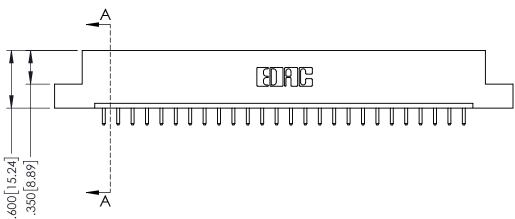
04-.156 (3.96) Dia. Mounting Holes

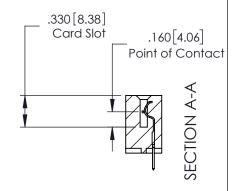
.375 [9.53]

Contact Detail

520-P.C. Tail .030x.018(0.76x0.46) - Tail LG=.175(4.45) .150 [3.81] Contact Spacing x .200 [5.08] Row Spacing







379 Series Card Edge Connector Part Number: 379-026-520-104

See Accompanying Page for: Bend Detail Mounting Options

YOUR CONNECTION TO QUALITY & SERVICE

CANADA

	DRAWN: J.LEE	DATE: O	CT. 14/09
	CHECKED:	DATE:	
	SCALE: NTS	SHEET	1 OF 3
D	DRAWING NUMBER		ISSUE
	379 Assembly		1

ACAD REFERENCE NO. 379 ENG MASTER









379 Series Card Edge Connector Contact Bend Detail

YOUR CONNECTION TO QUALITY & SERVICE

CANADA

	ACAD REFERENCE N	. 379 ENG MASTER
	DRAWN: J.LEE	DATE: OCT. 14/09
	CHECKED:	DATE:
D ED	SCALE: NTS	SHEET 2 OF 3
	DRAWING NUMBER	ISSUE

379 Assembly

THIS IS A C.A.D. GENERATED DRAWING DO NOT MAKE MANUAL REVISIONS TO MASTER



ISSUE NUMBE

ORIGINAL

1



379 Series Card Edge Connector	ACAD REFERENCE NO. 379 ENG MASTER
Mounting Options	DRAWN: J.LEE DATE: OCT. 14/09
Mourning Ophons	CHECKED: DATE:
EDAC INC THESE DRAWINGS AND SPI	
IORONIO, ONIARIO SHALL NOT BE REPRODUC	CED,OR COPIED DRAWING NUMBER ISSUE
YOUR CONNECTION TO QUALITY & SERVICE WITHOUT WRITTEN PERMISS	DE APPARATUS 270 Accombly 1