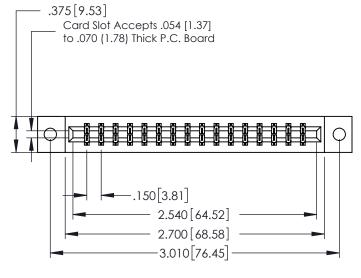
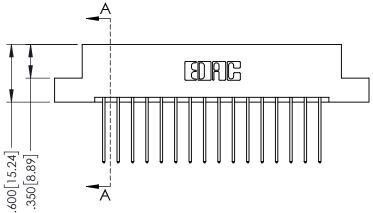
Mounting Option

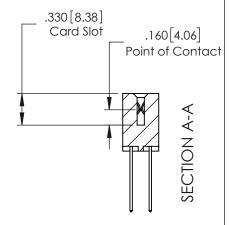
02-.128 (3.25) Dia. Mounting Holes

Contact Detail

542-Wire Wrap .025 Sq.(0.64 Sq.) - Tail LG=.645(16.38) .150 [3.81] Contact Spacing x .200 [5.08] Row Spacing







379 Series Card Edge Connecto)
Part Number: 379-032-542-202	

See Accompanying Page for:
• Bend Detail YOUR CONNECTION TO QUALITY & SERVICE

	CHILCKLE	· .	DATE.	
	SCALE:	NTS	SHEET	1 OF 3
)	DRAWING	NUMBER		ISSUE
	3	79 Assembly		1

ACAD REFERENCE NO. 379 ENG MASTER

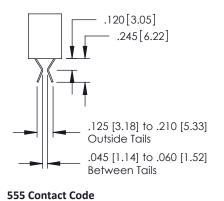
DATE: OCT. 14/09

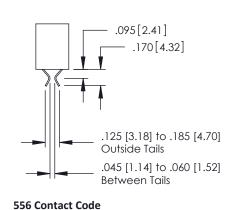
J.LEE

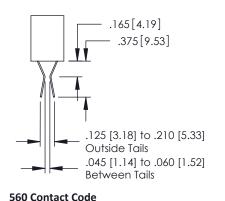
- **Mounting Options**



1







379 Series Card Edge	Connector
Contact Bend Detail	

YOUR CONNECTION TO QUALITY & SERVICE

CANADA

WITHOUT WRITTEN PERMISSION.

	ACAD REFERENCE NO	. 379 ENG MASTER			
	DRAWN: J.LEE	DATE: OCT. 14/09			
	CHECKED:	DATE:			
	SCALE: NTS	SHEET 2 OF 3			
ED	DRAWING NUMBER	ISSUE			

379 Assembly

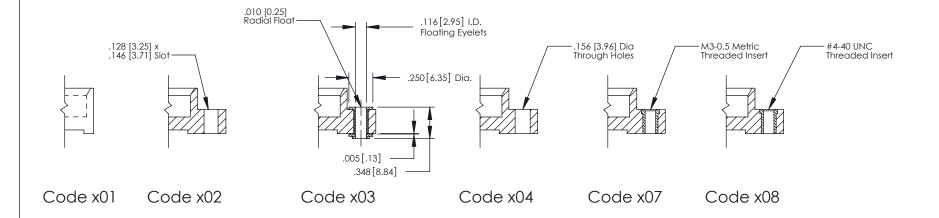
THIS IS A C.A.D. GENERATED DRAWING DO NOT MAKE MANUAL REVISIONS TO MASTER



1220F MOMBER

ORIGINAL

1



3/9 series Cara Eage Connector		ACAD REFERENCE NO. 379 ENG MASTER				
		DRAWN:	J.LEE	DATE: OCT. 14/09		
Mounting Options	CHECKE	D:	DATE:			
		ADE THE DROBERTY OF FRAGUNO AND	SCALE:	NTS	SHEET :	3 OF 3
	TORONTO, ONTARIO		DRAWING	NUMBER		ISSUE
YOUR CONNECTION TO (CANADA		3	379 Assembly		1