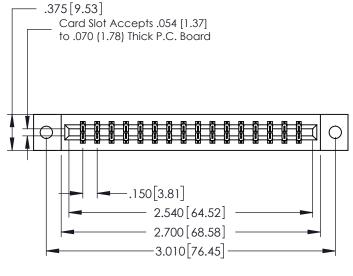
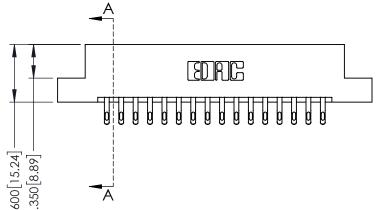
Mounting Option

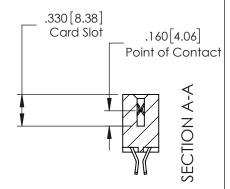
02-.128 (3.25) Dia. Mounting Holes

Contact Detail

555-Extender Board Bend (Code 500 Contacts) .150 [3.81] Contact Spacing x .200 [5.08] Row Spacing







379 Series Card Edge Connector Part Number: 379-032-555-202

See Accompanying Page for: **Bend Detail Mounting Options**

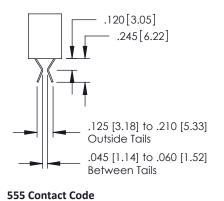
YOUR CONNECTION TO QUALITY & SERVICE

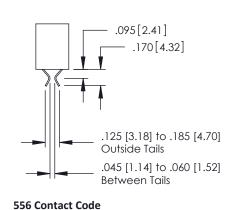
J.LEE DATE: OCT. 14/09 SHEET 1 OF 3 NTS 379 Assembly

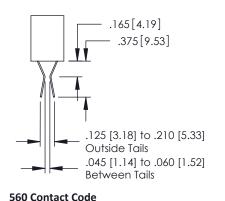
ACAD REFERENCE NO. 379 ENG MASTER



1







379 Series Card Edge	Connector
Contact Bend Detail	

YOUR CONNECTION TO QUALITY & SERVICE

CANADA

WITHOUT WRITTEN PERMISSION.

	ACAD REFERENCE NO. 379 ENG MASTE				
	DRAWN: J.LEE	DATE: OCT. 14/09			
	CHECKED:	DATE:			
	SCALE: NTS	SHEET 2 OF 3			
ED	DRAWING NUMBER	ISSUE			

379 Assembly

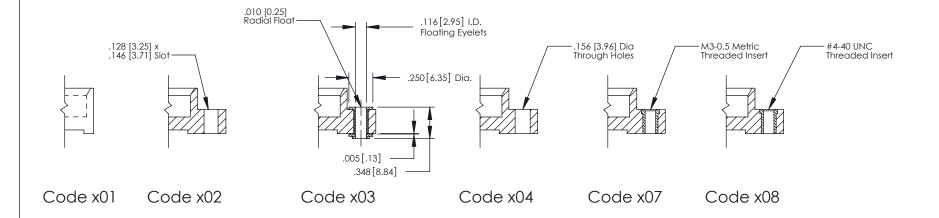
THIS IS A C.A.D. GENERATED DRAWING DO NOT MAKE MANUAL REVISIONS TO MASTER



1220F MOMBER

ORIGINAL

1



379 Series Card Edge Connector Mounting Options		ACAD REFERENCE NO. 379 ENG MASTER				
		DRAWN:	J.LEE	DATE: OCT. 14/09		
		CHECKED:		DATE:		
	EDAC INC TORONTO, ONTARIO CANADA UR CONNECTION TO QUALITY & SERVICE EDAC INC THESE DRAWINGS AND SPECIFICATIONS ARE THE PROPERTY OF EDAC INC.,AND SHALL NOT BE REPRODUCED,OR COPIED OR USED AS THE BASIS FOR THE MANUFACTURE OR SALE OF APPARATUS WITHOUT WRITTEN PERMISSION.		SCALE:	NTS	SHEET :	3 OF 3
		DRAWING	NUMBER		ISSUE	
YOUR CONNECTION TO (MANUFACTURE OR SALE OF APPARATUS	3	379 Assembly		1