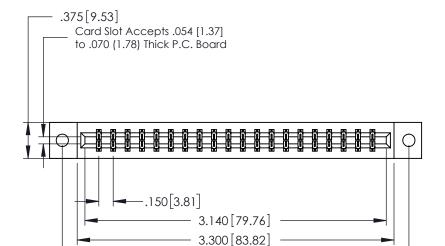
Mounting Option

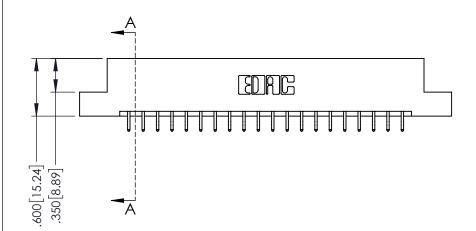
02-.128 (3.25) Dia. Mounting Holes

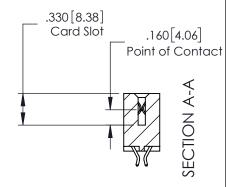
Contact Detail

556-Extender Board Bend (Code 520 Contacts) .150 [3.81] Contact Spacing x .200 [5.08] Row Spacing



-3.610[91.69]





379 Series Card Edge Connect	or
Part Number: 379-040-556-202	

See Accompanying Page for:
• Bend Detail

Mounting Options

YOUR CONNECTION TO QUALITY & SERVICE

ACAD REFERENCE NO. 379 ENG MASTER		
DRAWN: J.LEE	DATE: OCT. 14/09	
CHECKED:	DATE:	
SCALE: NTS	SHEET 1 OF 3	
DRAWING NUMBER	ISSUE	
379 Assembly	1	









379 Series Card Edge Connector Contact Bend Detail

YOUR CONNECTION TO QUALITY & SERVICE

CANADA

	ACAD REFERENCE N	. 379 ENG MASTER
	DRAWN: J.LEE	DATE: OCT. 14/09
	CHECKED:	DATE:
D ED	SCALE: NTS	SHEET 2 OF 3
	DRAWING NUMBER	ISSUE

379 Assembly

THIS IS A C.A.D. GENERATED DRAWING DO NOT MAKE MANUAL REVISIONS TO MASTER



ISSUE NUMBE

ORIGINAL

1



379 Series Card Edge Connector	ACAD REFERENCE NO. 379 ENG MASTER
Mounting Options	DRAWN: J.LEE DATE: OCT. 14/09
Mourning Ophons	CHECKED: DATE:
EDAC INC THESE DRAWINGS AND SPI	
IORONIO, ONIARIO SHALL NOT BE REPRODUC	CED,OR COPIED DRAWING NUMBER ISSUE
YOUR CONNECTION TO QUALITY & SERVICE WITHOUT WRITTEN PERMISS	DE APPARATUS 270 Accombly 1