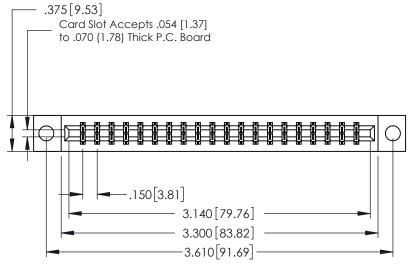
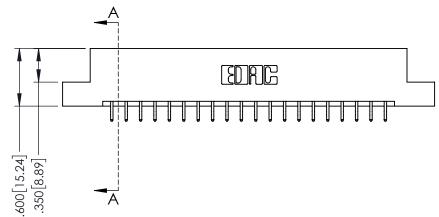
## **Mounting Option**

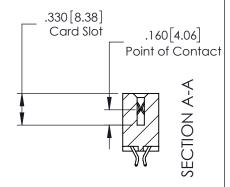
04-.156 (3.96) Dia. Mounting Holes

## **Contact Detail**

556-Extender Board Bend (Code 520 Contacts) .150 [3.81] Contact Spacing x .200 [5.08] Row Spacing







379 Series Card Edge Connect	or
Part Number: 379-040-556-204	

See Accompanying Page for:
• Bend Detail

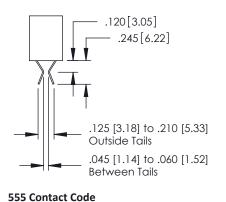
- **Mounting Options**

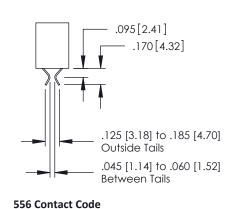
YOUR CONNECTION TO QUALITY & SERVICE

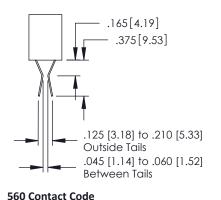
	ACAD REFERENCE NO	379 ENG MASTER
	DRAWN: J.LEE	DATE: OCT. 14/09
	CHECKED:	DATE:
	SCALE: NTS	SHEET 1 OF 3
)	DRAWING NUMBER	ISSUE

379 Assembly









379 Series Card Edge Connector Contact Bend Detail

YOUR CONNECTION TO QUALITY & SERVICE

CANADA

	ACAD REFERENCE N	. 379 ENG MASTER
	DRAWN: J.LEE	DATE: OCT. 14/09
	CHECKED:	DATE:
D ED	SCALE: NTS	SHEET 2 OF 3
	DRAWING NUMBER	ISSUE

379 Assembly

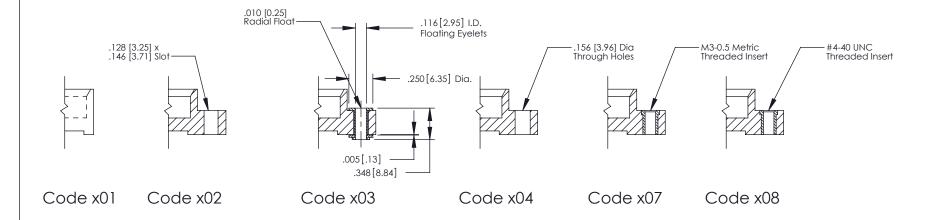
THIS IS A C.A.D. GENERATED DRAWING DO NOT MAKE MANUAL REVISIONS TO MASTER



ISSUE NUMBE

ORIGINAL

1



379 Series Card Edge Connector	Series Card Edge Connector  ACAD REFERENCE NO. 379 ENG MASTER		
Mounting Options	DRAWN: J.LEE DATE: OCT. 14/09		
Mourning Ophons	CHECKED: DATE:		
EDAC INC THESE DRAWINGS AND SPI			
IORONIO, ONIARIO SHALL NOT BE REPRODUC	CED,OR COPIED DRAWING NUMBER ISSUE		
YOUR CONNECTION TO QUALITY & SERVICE WITHOUT WRITTEN PERMISS	DE APPARATUS 270 Accombly 1		