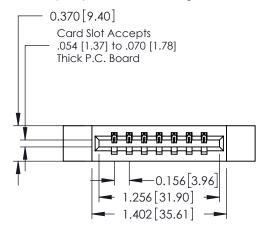
Mounting Option

12-.128 (3.25) Dia. Side Mounting Holes



Contact Detail

524-P.C. Tail .018 Sq.(0.46 Sq.) - Tail LG=.175(4.45) .156 [3.96] Contact Spacing x .200 [5.08] Row Spacing

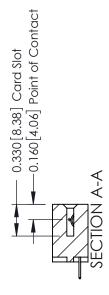
THIS IS A C.A.D. GENERATED DRAWING DO NOT MAKE MANUAL REVISIONS TO MASTER.

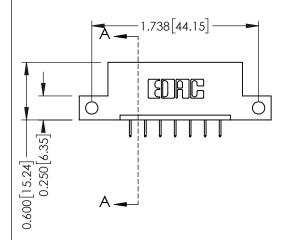


ISSUE NUMBER

ORIGINAL

1





See Accompanying Pages for:

- **Contact Bend Details**
- **Mounting Options**

| 337 / 387 Series Card Edge Connector |
|--------------------------------------|
| Part Number: 387-007-524-112 |



EDAC INC TORONTO, ONTARIO CANADA

THESE DRAWINGS AND SPECIFICATIONS ARE THE PROPERTY OF EDAC INC.,AND SHALL NOT BE REPRODUCED, OR COPIED OR USED AS THE BASIS FOR THE MANUFACTURE OR SALE OF APPARATUS WITHOUT WRITTEN PERMISSION.

| ACAD REFERENCE NO. | 337 ENG MASTER | | |
|--------------------|------------------|-------|--|
| DRAWN: J.LEE | DATE: OCT. 06/09 | | |
| CHECKED: | DATE: | | |
| SCALE: NTS | SHEET | OF 3 | |
| DRAWING NUMBER | | ISSUE | |
| 337 Assembly | | 1 | |



ISSUE NUMBER

ORIGINAL

1



| 337 / 387 Series Card Edge Connector Contact Bend Detail | | ACAD REFERENCE NO. | 337 ENG | G MASTER |
|---|---|--------------------|---------------|----------|
| | | DRAWN: J.LEE | DATE: OC | T. 06/09 |
| | | CHECKED: | DATE: | |
| EDAC INC THESE DRAWINGS AND SPECIFICATIONS ARE THE PROPERTY OF EDAC INC. AND | SCALE: NTS | SHEET | 2 OF 3 | |
| TORONTO, ONTARIO CANADA | SHALL NOT BE REPRODUCED, OR COPIED OR USED AS THE BASIS FOR THE | DRAWING NUMBER | | ISSUE |
| YOUR CONNECTION TO QUALITY & SERVICE | MANUFACTURE OR SALE OF APPARATUS WITHOUT WRITTEN PERMISSION. | 337 Assembly | | 1 |

