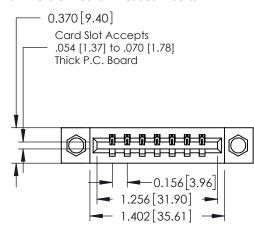
## **Mounting Option**

07-M3-0.5 Metric Threaded Inserts



## **Contact Detail**

542-Wire Wrap .025 Sq.(0.64 Sq.) - Tail LG=.645(16.38) .156 [3.96] Contact Spacing x .200 [5.08] Row Spacing

Part Number: 387-007-542-607

YOUR CONNECTION TO QUALITY & SERVICE

**EDAC INC** 

TORONTO, ONTARIO

CANADA

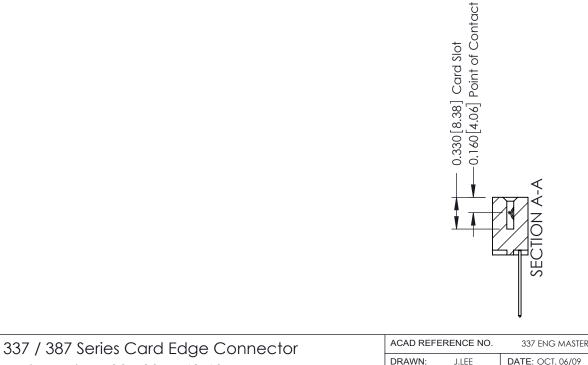
THIS IS A C.A.D. GENERATED DRAWING DO NOT MAKE MANUAL REVISIONS TO MASTER.



ISSUE NUMBER

ORIGINAL

1



THESE DRAWINGS AND SPECIFICATIONS

ARE THE PROPERTY OF EDAC INC.,AND

OR USED AS THE BASIS FOR THE MANUFACTURE OR SALE OF APPARATUS

WITHOUT WRITTEN PERMISSION.

SHALL NOT BE REPRODUCED, OR COPIED

CHECKED:

NTS

337 Assembly

DRAWING NUMBER

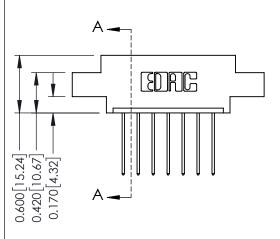
SCALE:

DATE:

SHEET

OF 3

**ISSUE** 



**See Accompanying Pages for:** 

- Contact Bend Details
- Mounting Options



ISSUE NUMBER

ORIGINAL

1



337 / 387 Series Card Edge Connector Contact Bend Detail		ACAD REFERENCE NO. 337 E		G MASTER
		DRAWN: J.LEE	DATE: OCT. 06/09	
		CHECKED: DATE:		
EDAC INC TORONTO, ONTARIO CANADA YOUR CONNECTION TO QUALITY & SERVICE	THESE DRAWINGS AND SPECIFICATIONS ARE THE PROPERTY OF EDAC INC.,AND SHALL NOT BE REPRODUCED, OR COPIED OR USED AS THE BASIS FOR THE MANUFACTURE OR SALE OF APPARATUS WITHOUT WRITTEN PERMISSION.	SCALE: NTS	SHEET	2 <b>OF</b> 3
		DRAWING NUMBER		ISSUE
		337 Assembly		1

